# Warwick University Department of Chemistry <u>Basics of Organic Chemistry and Mechanism</u> <u>Revision for when you are Lost and Confused</u> Professor Martin Wills <u>m.wills@warwick.ac.uk</u>

Unlike many other subjects, organic chemistry 'builds upon itself' – you must make sure that you fully understand the earlier concepts before you move on to more challenging work.

In my experience, a lot of students struggle with organic chemistry because they 'don't get' mechanisms. Anyone in this position will probably do badly in their degree course. You can't succeed just by *memorising*, you have to *understand* the mechanisms.

If you do feel stuck, lost and confused with organic chemistry then please read and work through this document and it should help you. Some is very basic – but none is meant to be patronising – so if you are 100% happy with a section then move on and work through it at your own pace.

The secret to learning this is to be absolutely sure that you know and *understand* what is going on at each stage. Memorising is not good enough. Don't move on until you are absolutely sure that you understand.

#### Nomenclature of Organic Compounds

IUPAC has defined systematic rules for naming organic compounds.

These will have already been covered in detail at A-level and will only be mentioned briefly here.

The naming system (and the resulting names) can become very long with complex molecules, therefore this section will be restricted to simple compounds.

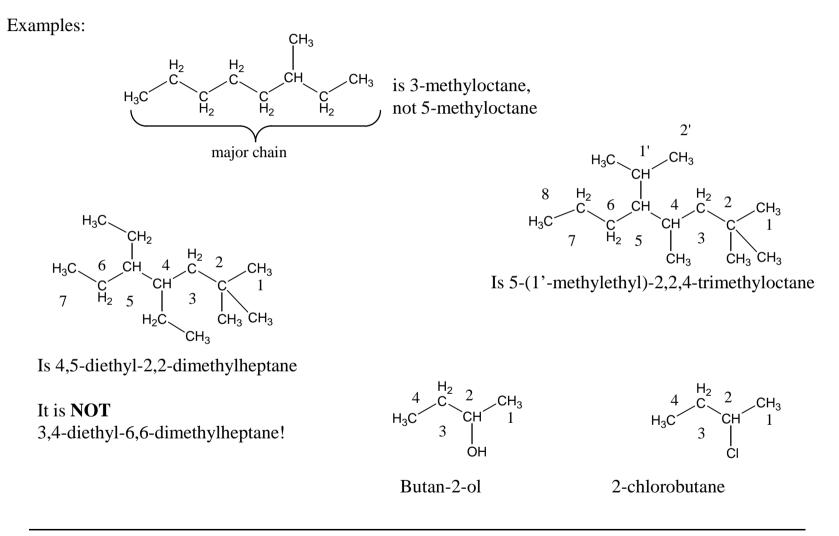
The IUPAC naming system involves the following components:

- Identification of major chain or ring

- Side chains and functional groups are added as appropriate, in alphabetical order.

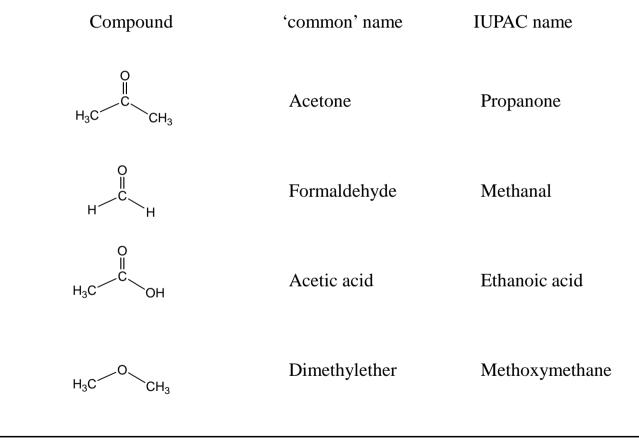
- The sums of numbers for substituents are minimised

# **Nomenclature of Organic Compounds**



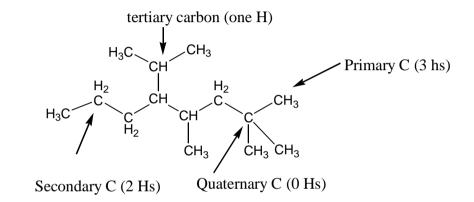
# Nomenclature of Organic Compounds

Many common names persist in organic chemistry, despite IUPAC rules, e.g.

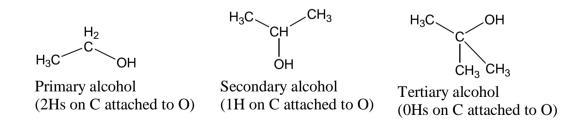


#### Substitution level and functional groups

The 'substitution level' of a carbon atom in an organic compound is determined by the number of attached hydrogen atoms:

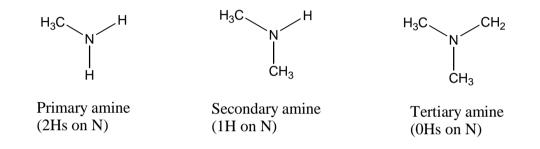


The rules differ for certain functional compounds e.g. alcohols:

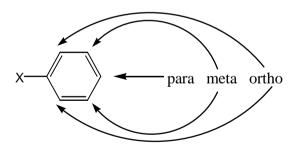


# Substitution level and functional groups

In the case of AMINES, the rules are different:



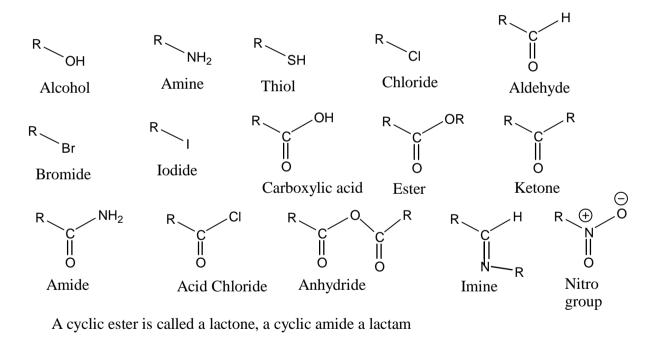
Aromatic compounds: substitution position relative to group 'X'



# Substitution level and functional groups

Functional groups will be dealt with as they arise, however the following should be committed to memory:

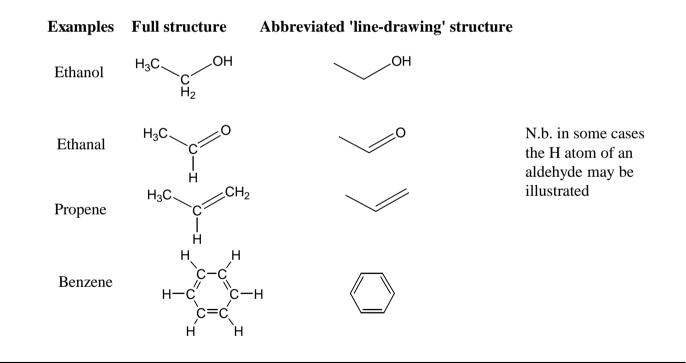
R= alkyl group, joining at C atom, e.g.  $CH_3$ ,  $c-C_6H_{11}$ ,  $CH_2CH_2CH_3$  etc.



# Line drawing

Line drawing represents an abbreviated 'shorthand representation of organic structures:

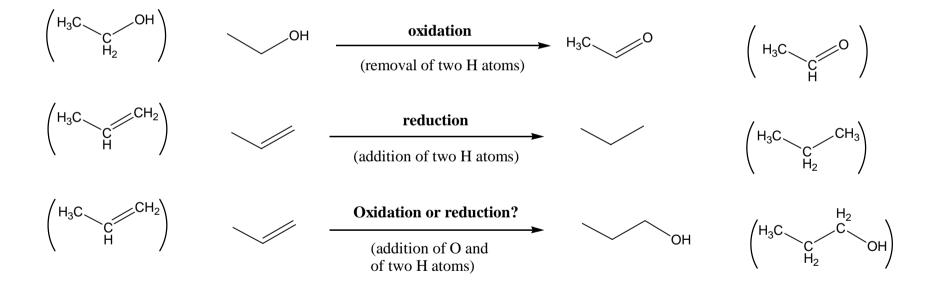
The rules are simple- Structures are written as a series of interconnected lines where each apex is the position of a carbon atom. Heteroatoms (i.e. not H or C) are shown. H atoms are not shown with the exception of those on heteroatoms.



# **Oxidation level**

This is a useful tool for the understanding of organic reactions. It is slightly different to the system used for the oxidation level of cations and anions. It is useful to know whether a reduction or oxidation takes place, because this allows a correct selection of reagent to be made.

In some cases it is obvious that a reaction is an oxidation or reduction, in other cases they are not, for example:



# **Oxidation level**

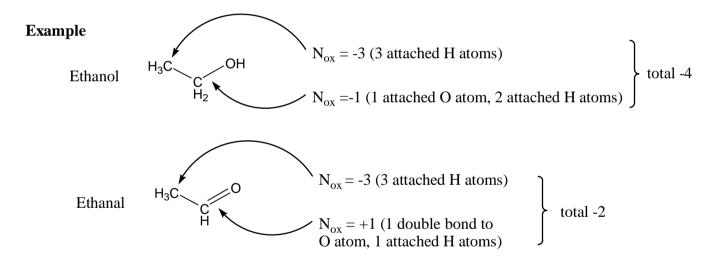
To assign oxidation number  $(N_{ox})$ , there are a number of methods you can use however this one is easy - identify each each carbon atom that changes and assign oxidation numbers as follows:

a) For each attached H assign '-1'.

b) For each attached heteroatom (O, N, S, Br, Cl, F, I etc.) assign '+1'.

c) Double or triple bonds to heteroatoms count double or triple respectively.

Then sum them for each molecule.

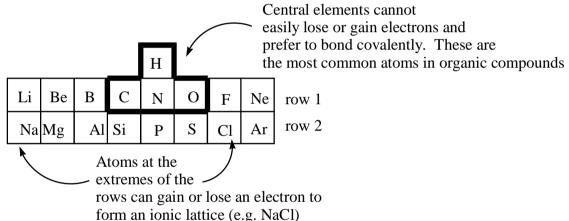


A change of '+2' indicates an oxidation. A change of '-2' indicates a reduction. note + 2 or -2 is the typical change in oxidation level.

Many factors dictate the stability of atoms and ions. Hydrogen atoms gain stability if there are two electrons in their electron shell. For first and second row elements, significant stability is derived from an outer electronic configuration with 8 electrons.

Atoms can achieve this by i) gaining or losing electrons or ii) sharing them.

In the periodic table:

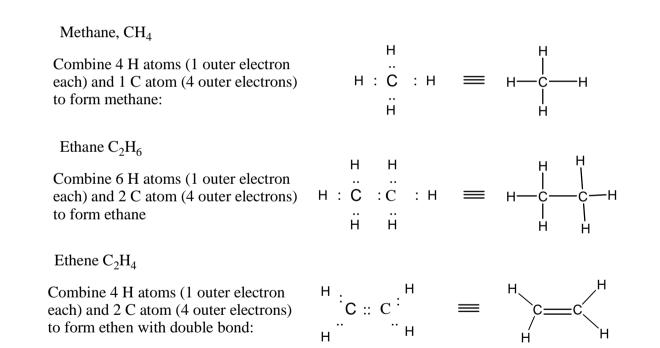


The simplest example is where two hydrogen atoms combine to form  $H_2$ , with a covalent bond between the atoms:

 $H \cdot + H \cdot \longrightarrow H : H \equiv H \longrightarrow H$ Two H atoms, 1 electron each.

#### Examples

(nb the three dimensional shapes of the molecules will be discussed in a later section)



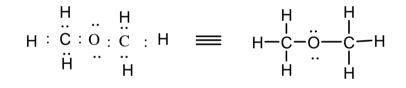
Examples of covalent compounds – I realise that this is very basic however some people still struggle with it. It is not meant to be patronising so please move on rapidly if you are OK with this:

Ethyne  $C_2H_2$ 

Combine 2 H atoms (1 outer electron each) and 2 C atom (4 outer electrons) to form ethyne with triple bond:

Methoxymethane (dimethylether)

Combine two C atoms (4 electrons), one O atom (6 electrons) and six H atoms (1 electron). Two pairs of electrons  $H : C ::: C : H \implies H - C = C - H$ 



(lone pairs) reside on the oxygen atom and the molecule has a 'bent' structure.

Methanal (formaldehyde)

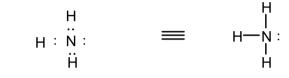
Combine one C atom, one O atom and two H atoms with a C=O double bond. There are two lone pairs on O.



Examples of covalent compounds:

#### Ammonia NH<sub>3</sub>

Combine 3 H atoms (1 outer electron each) and 1 N atom (5 outer electrons) to form ammonia with lone pair on N The molecule has a *tetrahedral shape*.



**Ammonium cation**  $[NH_4]^+$  - an example of when an overall charge is required for stability

Combine 4H atoms (1 outer electron each) and 1 N atom (5 outer electrons), then lose 1 electron to form ammonium  $\begin{bmatrix}
H \\
\vdots \\
H
\end{bmatrix}^{\oplus} \equiv
\begin{bmatrix}
H \\
H \\
\vdots \\
H
\end{bmatrix}^{\oplus}$ cation with an overall positive charge.

Same argument applies to protonated water - see if you can draw it.

#### More complex example:

Combine one boron (3 electrons), one N and 6 H atoms to form a complex of borane (BH<sub>3</sub>) and ammonia (NH<sub>3</sub>).



Linear combination of atomic orbital (LCAO) model.

Always remember that atomic orbitals (in atoms) combine to give molecular ones (in molecules - which is obvious) but there are some rules:

- i) **n** atomic orbitals form **n** molecular orbitals.
- ii) The combination of atomic orbitals leads to the formation of a combination of bonding, nonbonding and antibonding orbitals.
- iii) In a stable molecule, the antibonding orbitals are empty, which is *why* it is stable!
- e.g.

 $H \cdot + H \cdot$ 

H:H=Н-----Н

The bond picture of dihydrogen formation:

This is what the orbitals do:

Н

Two atomic orbitals (s) 1 electron in each one.

Two H atoms, 1 electron each.

covalent bond- electrons shared

Two molecular orbitals



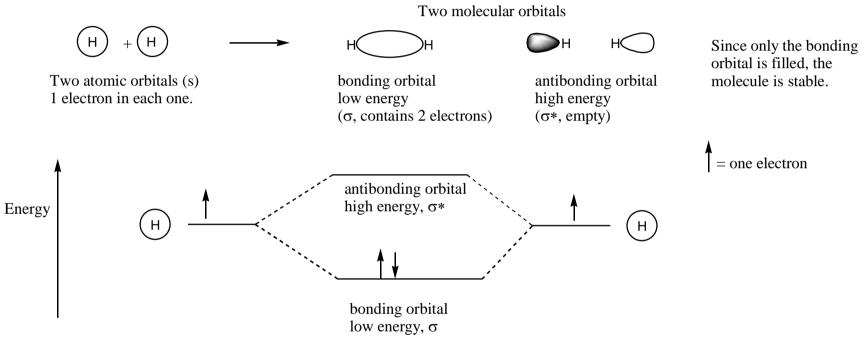


bonding orbital low energy  $(\sigma, \text{ contains 2 electrons})$  antibonding orbital high energy  $(\sigma^*, empty)$ 

Since only the bonding orbital is filled, the molecule is stable.

Linear combination of atomic orbital (LCAO) model.

This is how the energy of the orbitals would be depicted:

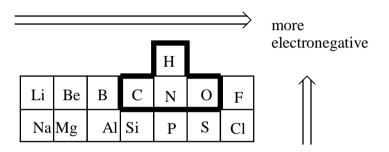


The electrons 'drop' into a lower energy position, which provides a driving force for the reaction, and stability.

Always bear this in mind when thinking about molecular orbital structure.

# **Bond Polarity**

Covalency suggests equal sharing, but this is rarely the case because atoms differ in their inherent ability to stabilise negative charge, I.e. their 'electronegativity. Electronegativity increases in the direction of the arrows shown below (for the first two rows of the periodic table):



Pauling scale of electronegativity allows a quantitative comparison: e.g. H (2.1), C (2.5), N (3.0), O (3.5), F (4.0), Cl (3.0), Br (2.8), I (2.5) etc.

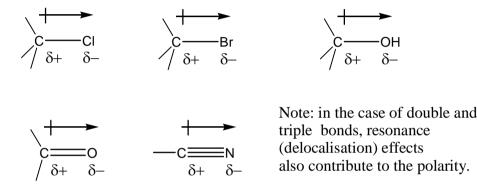
As a result, most heteroatoms (X) are more electronegative that carbon and C-X bonds are polarised so that there is a partial positive charge on the carbon atom.

The polarity is illustrated thus:

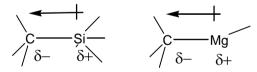
See next page for examples

# Bond Polarity – although basic, it is very important because it allows us to predict where reactions will take place.

Examples of covalent bonds which contain a dipole:



A few elements (notably metals) are less electronegative than C. As a result the dipole is reversed:



This polarity effect is sometimes referred to as the INDUCTIVE effect, and operates through sigma bonds in molecules (see a later section).

#### Formal Charge – this is surprisingly important so make sure you understand,

Formal charge is a method for assigning charge to individual atoms in molecules. Although it does not always give a 'perfect' picture of true charge distribution, it is very helpful when reaction mechanisms are being illustrated.

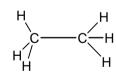
The definition of formal charge on a given (row 1 or 2) atom is as follows:

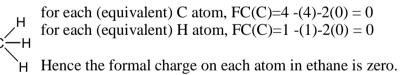
Formal charge on atom X (FC (X)) = ('atomic group number' of the atom\* – ignore transition metals when counting!)-(number of bonds to the atom)- 2(number of lone pairs on the atom).

(You may see a slightly different version of the equation in other places).

Example:

Ethane -

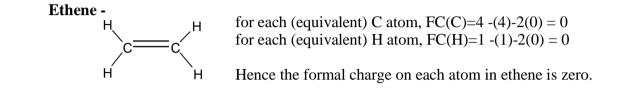




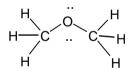
N.b - use a atomic group number of '1' for hydrogen. \* i.e. count from 1 to 8 across the row.

#### **Formal Charge**

Further examples:



Methoxymethane (remember this moelcule has two lone pairs on O).



for each (equivalent) C atom, FC(C)=4 - (4)-2(0) = 0for each (equivalent) H atom, FC(H)=1 - (1)-2(0) = 0for the O atom, FC(O)=6 - (2)-2(2) = 0

Hence the formal charge on each atom is zero.

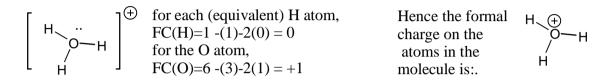
**Ammonium cation** (overall charge of +1)

$$\begin{bmatrix} H \\ N \\ H \end{bmatrix}$$
 for each (equivalent) H atom,  
FC(H)=1 -(1)-2(0) = 0  
for the N atom,  
FC(O)=5 -(4)-2(0) = +1 Hence the formal  
charge on the  
atoms in the  
molecule is:. H

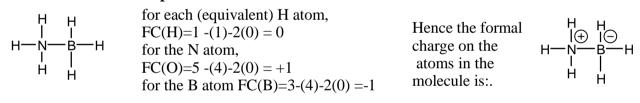
#### **Formal Charge**

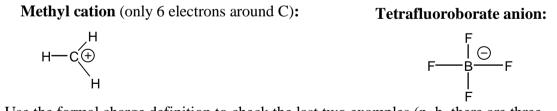
Further examples:

Protonated water (overall charge of +1 and a lone pair on O)



#### **Borane-ammonia complex**





Use the formal charge definition to check the last two examples (n. b. there are three lone pairs on *each* fluorine atom in  $BF_4$ .

### Acidity of organic compounds

Acidity is a measure of the ability of a compound to ionise to a proton and a negatively charged counterion. Group. Organic compounds are not very acidic compared to strong mineral acids, however some are stronger acids than others. **This is a VERY important area to understand for organic chemistry.** 

Let's put this into context.

The relative acidity in aqueous solution of a compound is defined by its  $pK_a$ . This is a measure of the inherent ability of any compound to lose a proton in an equilibrium process:

for HXR 
$$\xrightarrow{K_a}$$
  $\stackrel{(+)}{\longleftarrow}$   $\stackrel{(-)}{\longleftarrow}$   $\stackrel{(-)}{\longleftarrow}$   $\stackrel{(+)}{\longleftarrow}$   $\stackrel{(-)}{\longleftarrow}$   $\stackrel{(-)}{\longleftarrow}$   $\stackrel{(-)}{\longleftarrow}$   $\stackrel{(+)}{\longleftarrow}$   $\stackrel{(-)}{\longleftarrow}$   $\stackrel{(-)}{\longrightarrow}$   $\stackrel{(-)}{\longrightarrow}$ 

#### Think about this for a second...

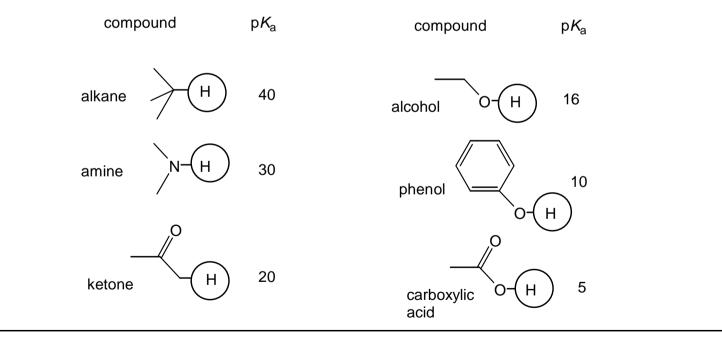
If HXR is a strong acid, the equilibrium will be over to the right hand side.  $K_a$  will be high and  $pK_a$  will be a low number (possibly even negative). Carboxylic acids, some of the strongest organic acids, have a  $pK_a$  of around 5. If HXR is a weak acid he the equilibrium with be over to the left hand side,  $K_a$  will be low and the  $pK_a$  will be quite high. Alkanes ( $C_nH_{2n+2}$ ) are *very* reluctant to lose a proton and are weak acids. The  $pK_a$  of an alkane is around 40. Most organic compounds have  $pK_a$ s between these extremes.

# Acidity of organic compounds -it is difficult to overstate how critically important this is!

Nb - a related scale, p*H*, is a measure of the amount of protons in a solution at any moment. pH is defined as -log [H+].

Here are a few more examples of  $pK_a$  values of organic compounds. Remember that each unit of  $pK_a$  represents a tenfold change in acidity.

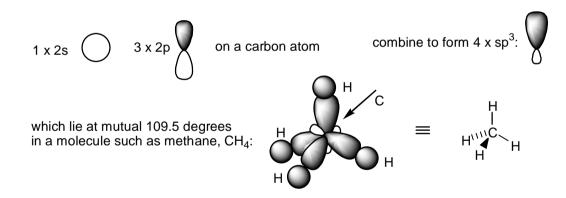
Some examples (no. relates to circled proton) are given below:



# **Rehybridisation and VSEPR:**

The three-dimensional structure of organic compounds often influences their properties and reactivity. Each carbon atom in an organic molecule can be linked to four, three or two other groups. In each case the orbital structure and three-dimension shape around that carbon atom is different

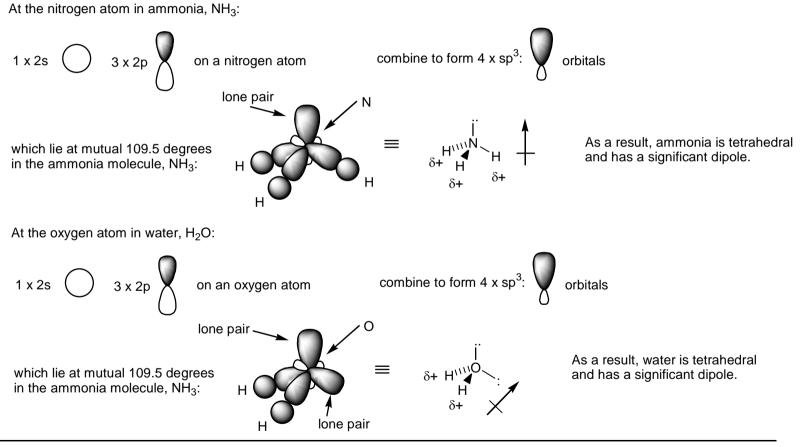
In the case of a carbon atom attached to four other groups by single bonds, the single 2s and the three 2p orbitals gain stability by mixing (**rehybridisation**) to form four sp<sup>3</sup> orbitals. These are all arranged at mutual 109.5 degree angles to each other and define a *tetrahedral* shape:



A tetrahedral shape is favoured because this maximises the distance between the filled orbitals, which contain negatively charged electrons, and therefore repel each other. This is known as the 'valence shell electron pair repulsion' (or VSEPR), and often dominates the shape of molecules.

Professor M. Wills

The VSEPR model for the structure of molecules also explains why molecules such as ammonia and water are not flat or linear respectively. Their structures are 'bent' because of repulsion effect of the electrons in the lone pairs (which are in sp<sup>3</sup> orbitals).



Some things to be aware of:

i) Symmetrical, tetrahedral, compounds have no overall dipole:

For example in the ammonium cation, NH<sub>4</sub>+

δ+

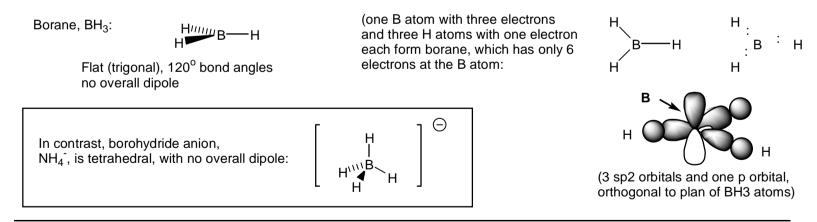
δ+

The shape is still tetrahedral, and eacn N-H bond has a dipole, but there is **no overall dipole**, because they cancel out.

For the same reason, methane has no overall dipole either:

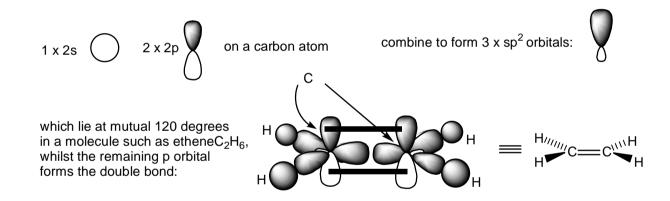


ii) Molecules which are electron deficient, such as borane (BH<sub>3</sub>), retain a trigonal shape. Why? – Well, without an electron pair, there is nothing to repel with!!!



# Alkenes

In the case of a carbon atom attached to three other groups (by two single bonds and one double bond) the single 2s and two 2p orbitals mix (rehybridise) to form three sp<sup>2</sup> orbitals. These are all arranged at mutual 120 degree angles to each other and define a *trigonal* shape, the remaining p orbital projects out of the plane of the three sp<sup>2</sup> orbitals and overlaps with an identical orbital on an adjacent atom to form the double bond:



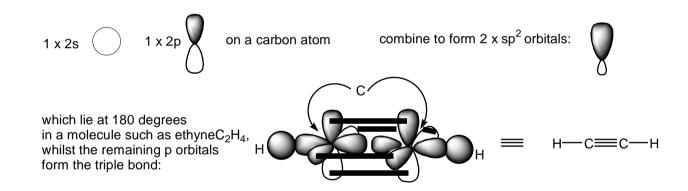
The resulting structure is rigid and cannot rotate about the C=C bond without breakage of the bond between the p-orbitals (the  $\pi$  bond). The can be separated into E and Z configuration isomers.

The  $\pi$  bond is much more reactive than the  $\sigma$  bond – the bonds are not equivalent to each other.

Prof M Wills

# Alkynes:

In the case of a carbon atom attached to two other groups (by one single bonds and one triple bond) the single 2s and one 2p orbitals mix (rehybridise) to form two sp orbitals. These are all arranged at mutual 180 degree angles to each other and define a *linear* shape, the remaining p orbitals projecting out from the sp orbital to overlap with identical orbitals on an adjacent atom to form the triple bond:

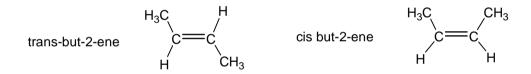


Rehybridisation of orbitals of this type is not limited to carbon, of course. Many other row 1 and 2 atoms (notably N) can rehybridise within organic molecules.

Both  $\pi$  bonds in an alkyne are much more reactive than the  $\sigma$  bond.

**Configuration** is a fixed stereochemical property of compounds. Unlike conformation, a change in *configuration* requires bonds to be broken and formed. Any molecule has a limited number of configurations in which it can exist.

Alkenes can exist in two configurations, for example but-2-ene may have the terminal methyl groups in a *trans* (across from each other) or *cis* (on the same side) position:



Changing *trans* butadiene into *cis*- butadiene (or vice versa) requires the breaking, and subsequent reforming, of the  $\pi$  bond. This is a high- energy process and does not take place at room temperature. At room temperature, but-2-ene (and other alkenes) can be physically separated into the two pure isomers.


# Molecules in 3D $\,$ - Conformation and configuration: $\, E \mbox{ and } Z \,$

The *configuration* of an alkene can be obvious in some cases (such as but-2-ene) however in others it is not, for example is the molecule below a cis or trans alkene?

$$\begin{array}{c} H_{3}C & H_{2}C - CH_{3} \\ c = c \\ H & CH_{3} \end{array}$$

In order to provide an *unambiguous* means for assigning configuration to alkenes (and also to chiral centres as you will see later), organic chemists have adopted the '**Cahn-Ingold-Prelog**' (CIP) rules for configurational assignment.

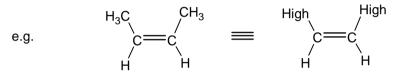
These are simple to use - first one assigns a 'priority' to each group attached to each carbon atom at each end of the alkene. I will describe to priority rules in the next slide. We then define the alkene as either Z (from the German *zusammen*, together) or E (from the German *entgegen*, across):



(relative priorities are of a group on a C atom to its partner on the same atom)

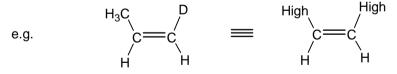
The CIP priority rules are defined as follows, in their own order of priority:

a) Atoms of higher atomic number have priority:



In this molecule the *attached* carbon atoms at each end of the double bond have priority over the attached H atoms, hence this is a Z alkene

b) When the attached atoms are identical on each side, isotopes of higher mass have priority

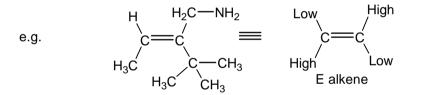


In this molecule the *attached* carbon and deuterium (deuterium is the H-2 isotope) atoms at each end of the double bond have priority over the attached H atoms, hence this is a Z alkene

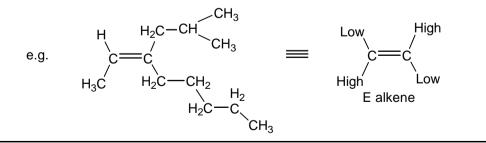
The CIP priority rules are defined as follows, in their own order of priority:

a) When the atoms and isotopes attached on each side are identical, move out until a point of difference is encountered and apply the following rules:

a) Priority goes to the group with the element of highest atomic number at the point of difference.

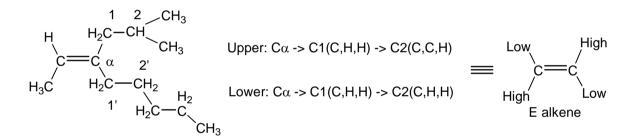


b) Priority goes to the group with the highest sum of atomic numbers if the atoms are of the same types at the point of difference. In the example below, the point of difference on the right hand side is two carbons away from the alkene carbon atom



This is how I worked out the last example (right hand side only):

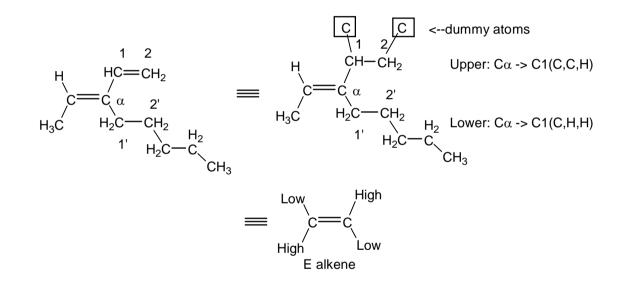
Imagine you are moving out from the  $C\alpha$  to the adjacent atoms. Going both up (to C1) and down (to C1') leads to a CH<sub>2</sub> group, i.e. no difference. Moving to the next atom reveals that C2 (top branch) is attached to C,C,H but that C2' (lower branch) is attached to C,H,H. The upper branch has the highest sum of attached atomic numbers and therefore has priority.



There is one more rule:

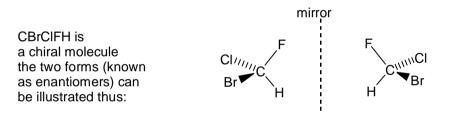
d) In the case of double and triple bonds, 'dummy' atoms should be added and counted in the determination of priority. See next slide.

Here is an example of the determination of configuration for an alkene attached to a double bond:



CIP priority rules are also applied to the determination of configuration at chiral centres (a chiral molecule is one which is not superimposable on its mirror image, rather like your hands). The simplest form of a chiral centre is one with a carbon atom attached to four different groups.

E.g.

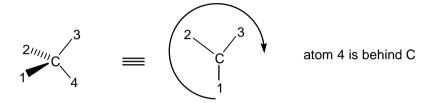


To assign a configuration to a chiral molecule such as the one shown above we first assign CIP priorities to all four groups using the same rules:

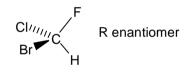
e.g.



We then view the molecule, with the assigned priorities, along the C-4 bond (with the 4 behind the central carbon atom. Finally, draw an arrow from atom with priority 1 to priority 2 to priority 3 in turn:



In this case the arrow is clockwise; this is therefore referred to as a  $\mathbf{R}$  isomer (R comes from the Latin rectus, for 'right'). Isomers of this type are sometimes called 'enantiomers'.

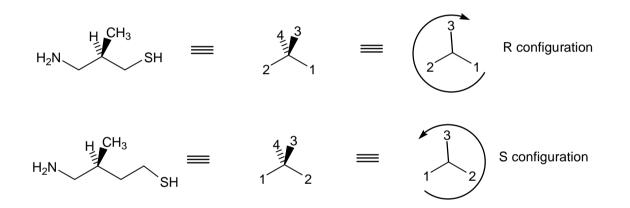


The mirror image of the molecule above is the **S** enantiomer (from the Latin sinister for 'left')

$$F_{H} = \frac{3}{4} c_{1}^{1} = \frac{3}{4} c_{1}^{2}$$
 S enantiomer

## **Molecules in 3D - Conformation and configuration**

Here are a couple of examples - can you see the derivation of the configuration?



One carbon atom makes all the difference!

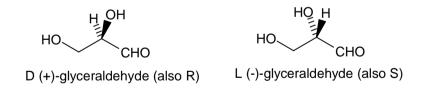
Molecules in 3D - Conformation and configuration: don't get confused between L/D, l/d and R/S!

# This is very important – please read it.

Some other conventions are used to defined the configuration at chiral centres e.g.

- 1 molecule with a negative optical rotation (from the Greek for levorotatory; left)
- d molecule with a positive optical rotation (from the Greek for dextrarotatory; right)

The D/L notation (a very old convention) is derived from the signs of optical rotation of R and S glyceraldehyde respectively:



The trivial convention for the absolute configurations of sugars derives from the D/L notation above. D-glucose is the natural enantiomer (costs  $\pounds 20/kg$ ) whilst L-glucose is very rare ( $\pounds 31/g$ !).

## **Molecules in 3D - Conformation and configuration**

Amino acids are classified into L- (natural) and D- (unnatural)

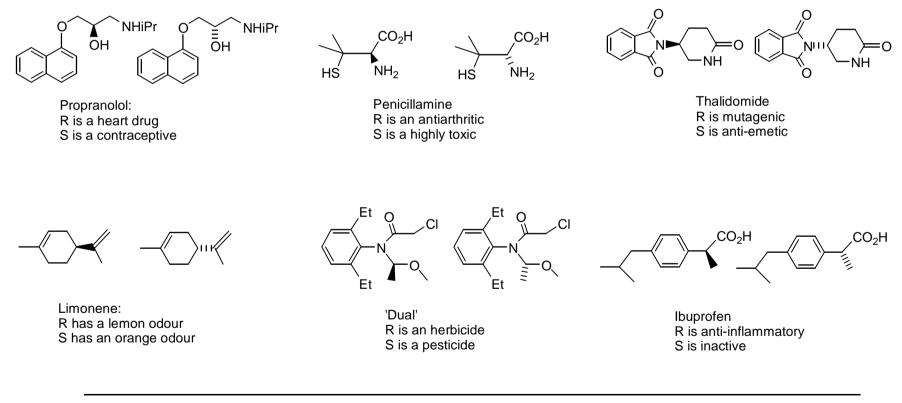


Most L-amino acids are of S- configuration.

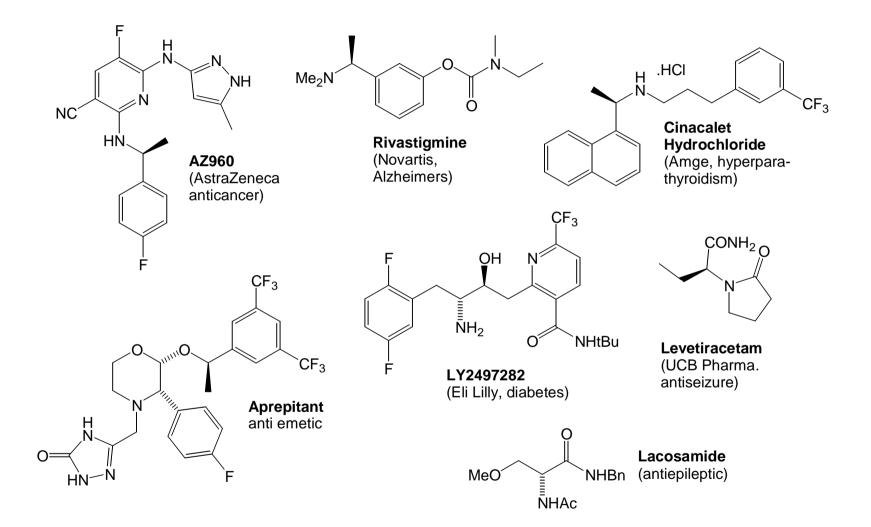
Despite all the different notations, R and S is the one YOU should learn how to use.

### **Molecules in 3D - Conformation and configuration**

The two mirror-images of chiral compounds can have dramatically different physical properties. That is because we ourselves are made up of molecules of one 'handedness'. Try assigning R/S to these:




## **Examples of drugs containing a chiral centre:**



## Mechanism and 'arrow pushing'. - you must understand this!

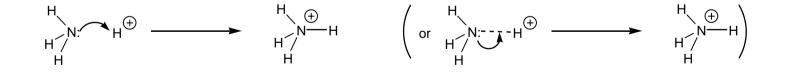
This is a very important section which deals with the mechanism by which one molecule is converted into another. It is a means of showing the way electrons (which make up bonds) move when one compound is transformed into another. 'Arrow pushing' is employed to illustrate mechanisms in organic chemistry.

e.g. consider protonation:



In this process, the lone pair of electrons on N has become a *bonding* pair in the product.

This is how we would show the reaction with a curved mechanistic arrow :



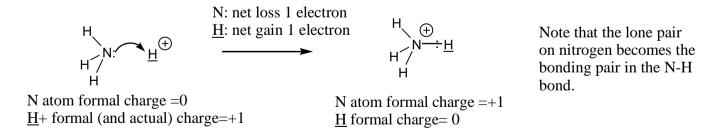
#### Mechanism and 'arrow pushing' – protonation and deprotonation.

The definition of formal charge means that 'arrow pushing' also shows the movement of *formal charge* during a reaction.

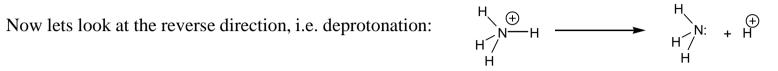
During protonation, the formal charge moves from the proton (H+) to the nitrogen atom



This makes sense because, in the protonation, the nitrogen has donated a full pair of electrons but in the product shares a bonding pair, a net loss of 1 electron. The proton (H+), on the other hand, had no electrons originally but now shares a bonding pair, a net gain of one electron (hence the drop in charge from +1 to 0). We represent this movement of an electron pair as a 'curly arrow' – NOTE THE DIRECTION OF FLOW!

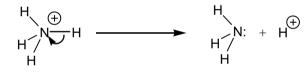


### Mechanism and 'arrow pushing' – protonation and deprotonation.

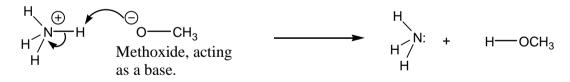


The formal charge has moved from N to H. This is because the H was sharing an electron pair on the left hand side, but has none on the right hand side, a net loss of 1 electron.

This is how we would show the reaction with a curved mechanistic arrow - note how it shows the bonding pair moving out of the bond and towards the N atom :



In reality, a proton is usually removed by a base. This is how it would be illustrated:



The *formal charge* also moves. N goes from +1 to 0 because it gains a net 1 electron.

The oxygen goes from -1 to 0 because overall it loses 1 electron.

Note also that the sum of charges in the product (0) should equal the sum of charges on the reagents.

## Mechanisms and 'arrow pushing' - it does not have to be complicated.

Most organic reactions can be <u>classified</u> into one of four types:

1) **Substitution** – replace one group with another,  $S_N 2$ ,  $S_N 1$  etc.

2) **Elimination** – take something off, E2, E1 etc. Usually, *two* groups come off and an alkene is formed!

3) Addition – add something on! Usually you add two groups to an alkene.

4) **Rearrangement** – make it look difference.

If you *understand* the mechanisms of these processes then this will greatly assist your knowledge of organic chemistry.

The following slides will run through the key features of substitution, elimination and addition reactions.

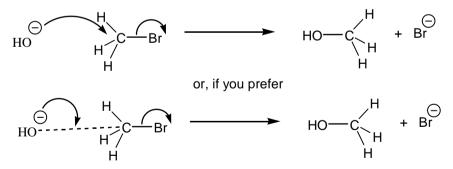
#### Mechanism and 'arrow pushing' - Substitution reactions.

Now lets consider the reaction of bromomethane (methylbromide) with a nucleophile such as hydroxide anion



This reaction works because the nucleophile (hydroxide) is attracted to the partial positive charge on the carbon atom. Bromide anion must be displaced because the C atom can only be surrounded by a maximum of 8 electrons.

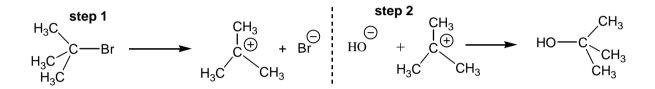
The mechanism is illustrated as shown below (this is called an  $S_N 2$  reaction):



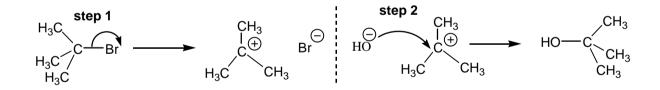
Note how the net negative charge moves from left to right in this mechanism (with the arrows)

#### Mechanism and 'arrow pushing'.

In some cases (when a hindered halide is used), the reaction proceeds in two steps:



The mechanism is illustrated as shown below (this is called an  $S_N$ 1 reaction):

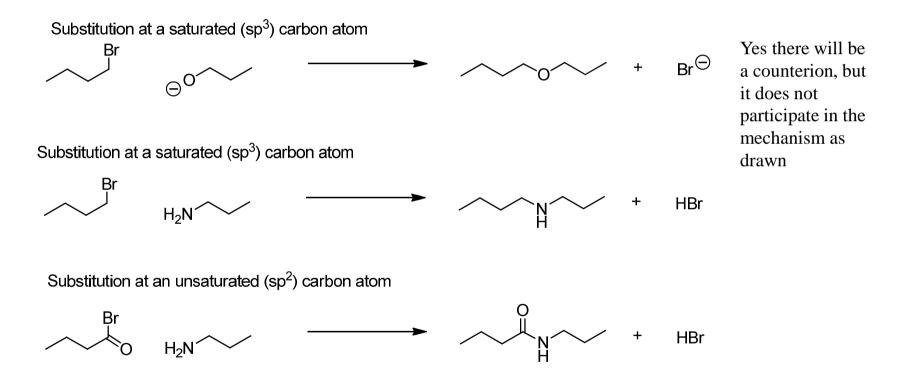


You will learn more about the mechanisms of substitution reactions next term, the important thing for now is to understand the mechanism.

Nucleophilic substitution reactions – overview:

Why these reactions are important and some examples:

Substitution reaction: replacing one group with another one! Some examples:

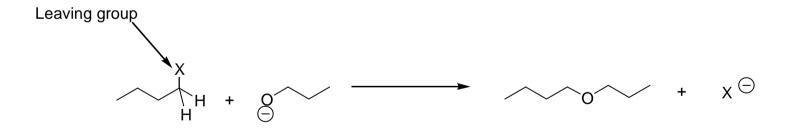


## Substitution reactions – some definitions.

What is the significance of the 'saturated carbon atom'.



Which leaving groups can be used – what 'drives' the reaction?



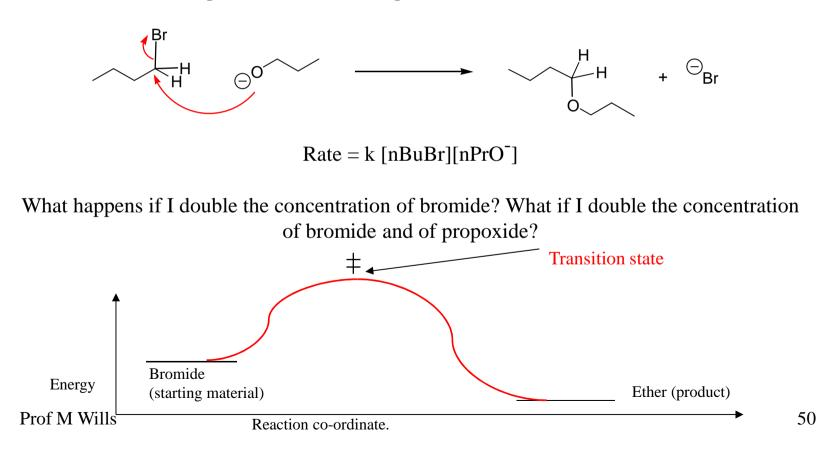
Key point: Good leaving groups are halides (Cl, Br, I), OSO<sub>2</sub>R, and other groups which *stabilise a negative charge*.

# Mechanisms of substitutions reactions: $S_N 2$

There are two major mechanisms of substitution reactions.

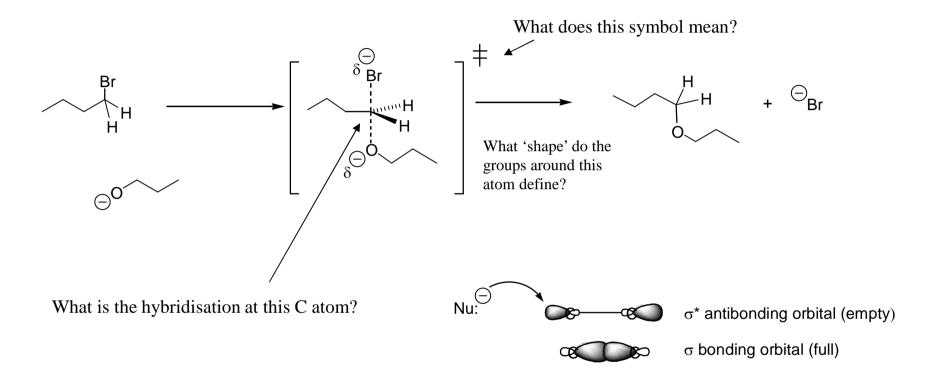
The first is called the  $S_N^2$  mechanism – Substitution, Nucleophilic, Bimolecular: What do these three terms mean?

It is a single step mechanism; the nucleophilic adds and the leaving group is simultaneously displaced in the same step. A *concerted* mechanism.



## The transition state for $S_N 2$ reactions:

The  $S_N^2$  mechanism – structure of the transition state.



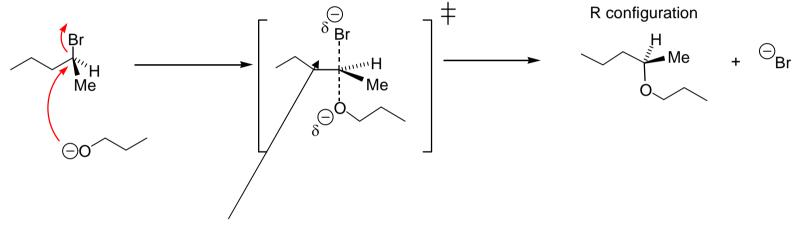
Note *partial bonds* to nucleophile and leaving group. Nucleophile adds electron density to  $\sigma^*$  antibonding orbital.

\*\*\* Key point of nomenclature; it's  $S_N 2 \text{ not } SN_2^{***}$  This is important \*\*\* If Prof M Wills someone tells you it is  $SN_2$  then they need to be told that they are incorrect! 51

# Stereochemical consquences of $S_N^2$ reactions:

The  $S_N^2$  mechanism – What happens at chiral centres:

S configuration:

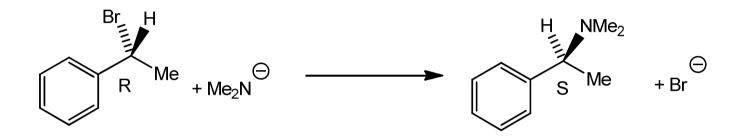


Key concept – inversion of configuration.

\*\*\* Key point of nomenclature; INVERSION \*\*\* This is important \*\*\*

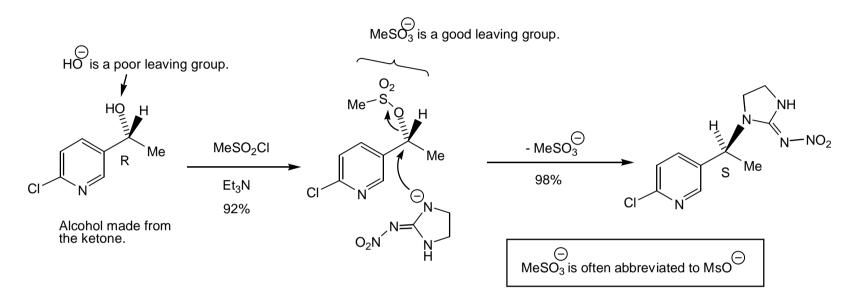
Understanding check;

if you understand why the following happens, then you have 'got it'.



If you cannot see why the  $NMe_2$  group is facing forwards in the product then you have a big problem with your understanding and will probably struggle with organic chemistry so please revise again until you 'get it' or ask your tutor, or both.

Example of an  $S_N^2$  reaction in the synthesis of an insecticide – the mechanism is important because it explains how stereochemistry is controlled:



This synthesis depends on the  $S_N^2$  reaction for formation of the correct enantiomer of product.

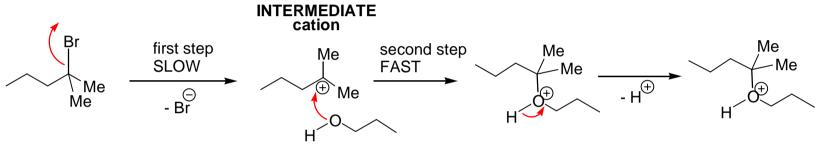
Note the inversion of configuration. What happens if you don't make the mesylate?

Reference: Krumlinde, P.; Bogar, K.; and Backvall, J.-E. J. Org. Chem. 2009, 74, 7407-7410.

# Mechanisms of substitutions reactions: $S_N 1$

The second is called the  $S_N 1$  mechanism – Substitution, Nucleophilic, Unimolecular: What do these three terms mean?

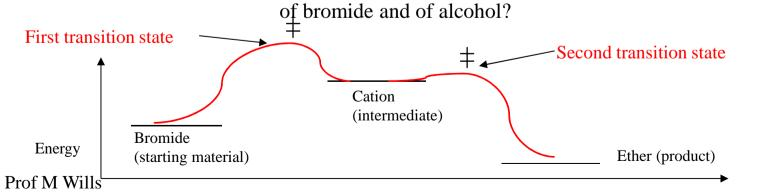
It is a two step mechanism; the leaving group leaves in the first step to form a cationic intermediate and then the nucleophile adds in the second step



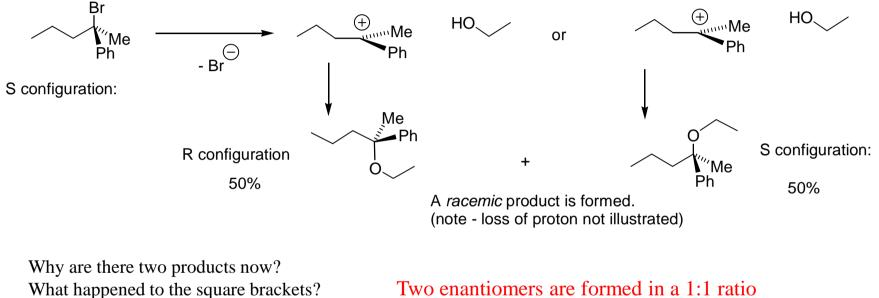
The first step is the ratedetermining step (rds)

Rate = k  $[C_6H_{13}Br]$  i.e. [nPrOH (nucleophile)] is not featured

What happens if I double the concentration of bromide? What if I double the concentration



## Stereochemical consquences of $S_N 1$ reactions:



What is the ratio of the products?

Two enantiomers are formed in a 1:1 ratio The cations are <u>intermediates</u>, not *transition states*.

\*\*\* Key point of nomenclature; RACEMISATION \*\*\* This is important \*\*\* Prof M Wills

## Nucleophilic substitution reactions: Summary.

 $S_N 1$  and  $S_N 2$ 

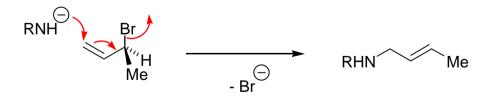
The '1' and '2' refer to the molecularity of the reaction (the number of species in the rate Expression).

 $S_N 1$  is a two step reaction.  $S_N 2$  is a one step reaction.

 $S_N^2$  mechanisms go with inversion of configuration,  $S_N^1$  with racemisation.

Make sure you understand the difference between an intermediate and a transition state.

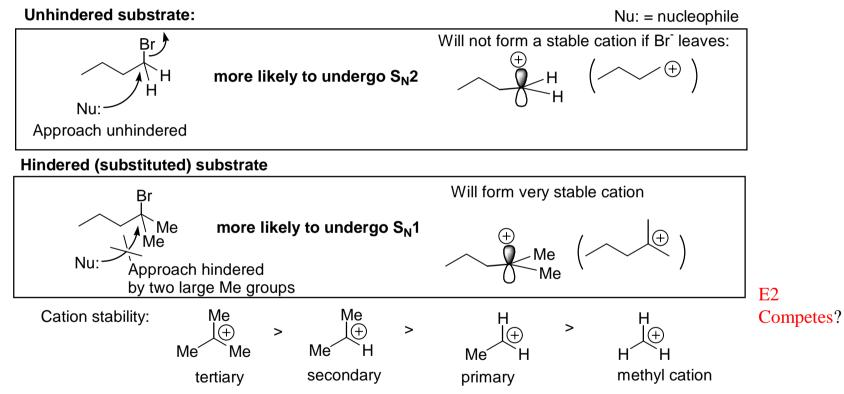
Other substitution mechanisms include the  $S_N 2'$ :



# Factors which influence $S_N^2$ and $S_N^1$ reactions:

'If I do a substitution reaction, will it go through an  $S_N^2$  or  $S_N^1$  mechanism?'

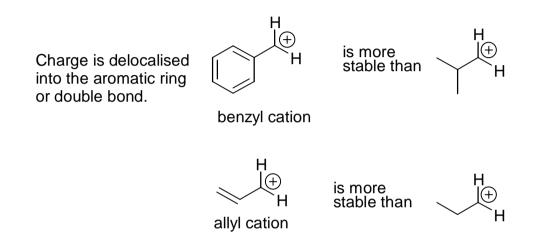
i) Substrate structure. Steric hindrance and cation stability.



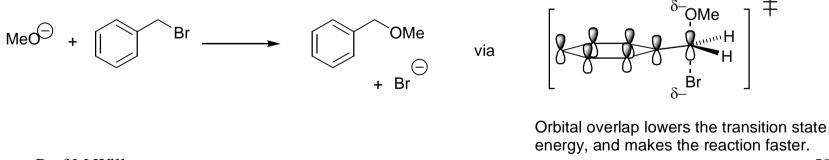
A primary halide is more likely to undergo  $S_N 2$ , a tertiary  $S_N 1$ . A secondary halide may do both, although a good nucleophile would favour  $S_N 2$  and a weak nucleophine  $S_N 1$ . There are exceptions to all these guidelines. Prof M Wills 58

## Other factors that increase cation stability.

Cation stability can also be increased by an adjacent double bond or aromatic ring:



However an adjacent benzyl or allyl group can also increase the rate of  $S_N^2$  reactions, by stabilising the transition state:



Prof M Wills

# Factors which influence $S_N^2$ and $S_N^1$ reactions cont:

## ii) Effect of the solvent.

## Solvent effects can be complex and a good summary can be found on p428-429 of Clayden et al.

Solvents which stabilise cations will tend to increase the rate of  $S_N 1$  (because a ions are formed in the rate determining step). These include dipolar aprotic solvents such as dimethylformamide (DMF) and dimethylsulfoxide (DMSO) and dipolar protic solvents such as water or carboxylic acids. For  $S_N 2$  reactions the situation is more complex. A nonpolar solvent may speed up the reaction in a situation where the transition state is less polar than the localised anions, and the product is neutral. In situations where a charged product is formed by the reaction of neutral substrates, then a polar solvent such as DMF will be better because the transition state is more polar. Dipolar aprotic solvents such as DMF can also make anionic nucleophiles more reactive in  $S_N 2$  reactions because they solvate the cation and make the anion 'freer' to react. Polar protic solvents (e.g. water, alcohols, carboxylic acids) however can retard the rate of  $S_N 2$  reactions by solvating the anion and making it less reactive.

## iii) Effect of the nucleophile.

In general, more reactive nucleophiles will favour the  $S_N^2$  reaction. This is fairly logical and obvious!

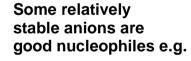
# Examples of 'reactive' nucleophiles:



Amides:  $RNH^{\bigcirc}$ 

Alkyl anions (for example Grignard (magnesium based) reagents:

Prof M Wills



Anions of thiols  $R-S^{(-)}$ Anions of phenols so are neutral

phosphines

 $R_3P$ 

# Examples of 'less reactive' nucleophiles:

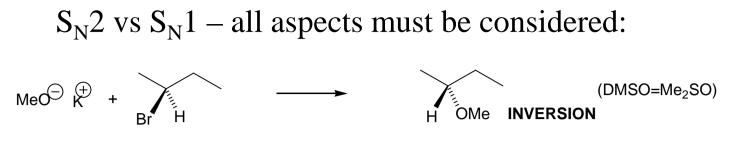
Alcohols (not deprotonated) ROH

Amines (not deprotonated) RNH<sub>2</sub>

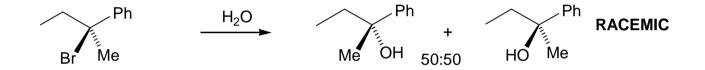
Stabilised nucleophiles e.g. acetate:



60

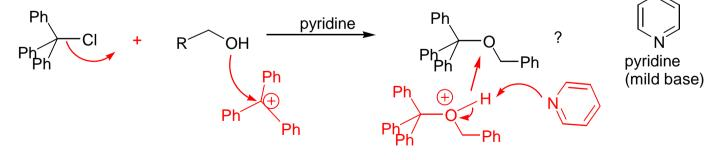


i.e. good nucleophile, not very hindered substrate, good leaving group, hence  $S_N 2$ .

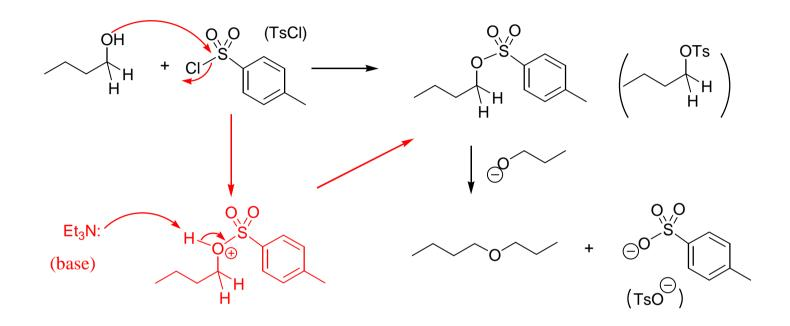


i.e. weak nucleophile, more hindered substrate, potential for stable cation, hence S<sub>N</sub>1.

What would be your prediction of a mechanism for:



# Formation and use of the OTs leaving group (very common in synthesis):



What is the mechanism, and why go to all this trouble, i.e. why is OH a poor leaving group? How else can it be Made into a good leaving group?

Key point; Learn what a OTs (tosyl group) is - it will come up again!

#### Mechanism and 'arrow pushing' – Elimination reactions.

Elimination reactions involve the formation of a double bond by loss of two atoms in one process. In the example below hydroxide acts as a base to remove a proton:

$$HO^{\bigcirc}$$
  $H-CH_2$   
 $H_2C-Br$   $H_2O$   $+$   $H_2C=CH_2$   $+$   $Br$ 

One mechanism is illustrated as shown below (this is called an E2 reaction):

$$HO^{\bigcirc}H \xrightarrow{CH_2}_{C} \xrightarrow{Br}_{H_H} \longrightarrow H_2O + H_2C = CH_2 + Br^{\bigcirc}$$

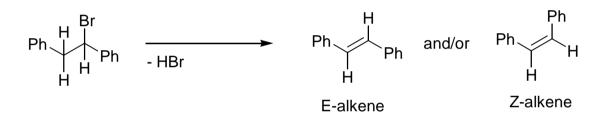
Again note how the <u>negative formal charge</u> flows from left to right - with the arrows

Did you notice that hydroxide can act as a nucleophile (earlier reaction with iodomethane) and as a base (above). Just remember that a nucleophiles and bases are defined by their *actions* not their *structure*.

## Alkenes – formation via elimination:

Most (but not all) alkene formation reactions involve an ELIMINATION reaction.

Alkyne reduction is also important (see later).



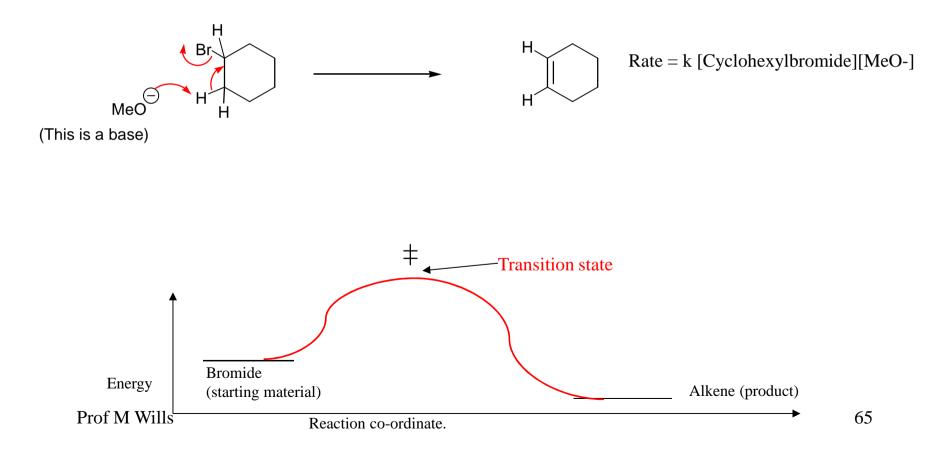
Recap on alkene structure. Can you use the Cahn-Ingold-Prelog rules to determine the configuration?

Key point – you lose a H from one carbon atom and a leaving group (typically a halide) from the adjacent carbon atom.

## Mechanisms for the formation of alkenes: E1 and E2:

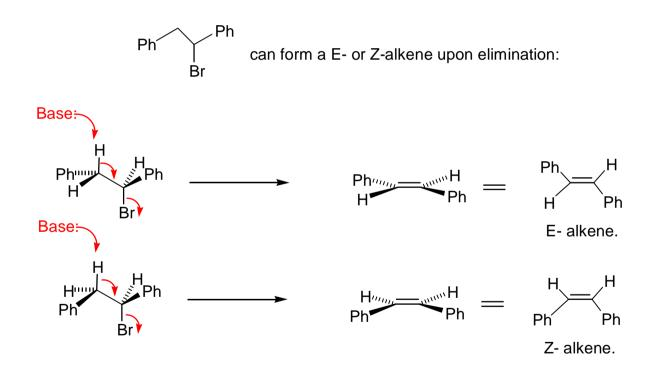
Most elimination reactions, to form alkenes, involve an E2 or E1 elimination.

E2 = Elimination, bimolecular. It is a one-step reaction. A strong base is needed - why is this?



# E2 elimination – stereochemical implications: The 'anti periplanar' requirement.

E2 reactions require correct orbital alignment in order to work. The optimal arrangement is 'anti periplanar', where the 'H' and 'Br' (in an alkyl bromide) are anti to each other.

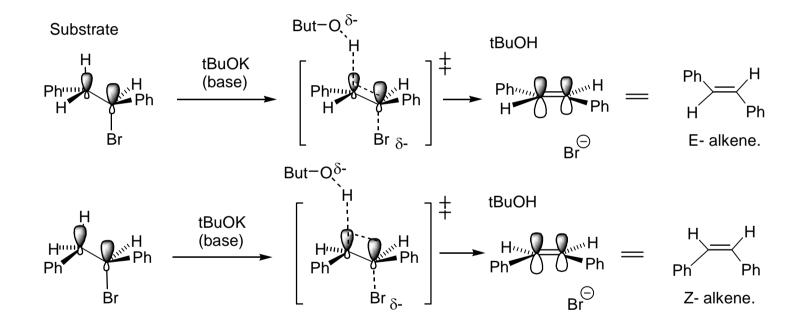


Which base would you use? EtO-, HO-, alkoxide. Etc.

66

# E2 elimination – stereochemical implications: orbital alignment:

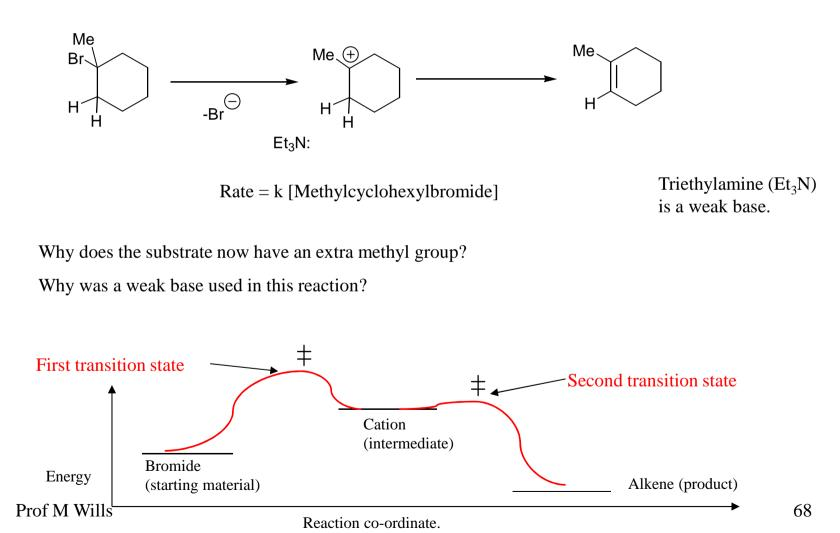
Orbital alignment in E2 elimination reactions:



The alignment of  $\sigma$  and  $\sigma^*$  orbitals in the substrate leads to a smooth transition to a  $\pi$  bond in the product. The E isomer is usually the major product.

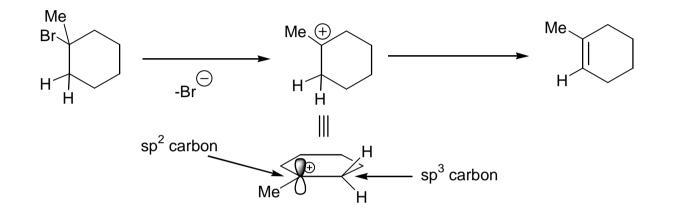
## The E1 elimination mechanism:

E1 = Elimination, unimolecular. It is a two-step reaction. It proceeds via a cationic intermediate.

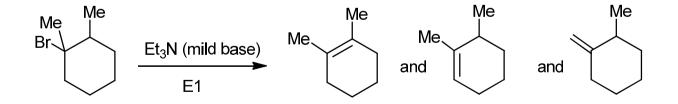


## Nature of the intermediate in an E1 reaction:

E1 reactions proceed through a 'flat', i.e. trigonal, cation (like  $S_N$ 1 reactions).

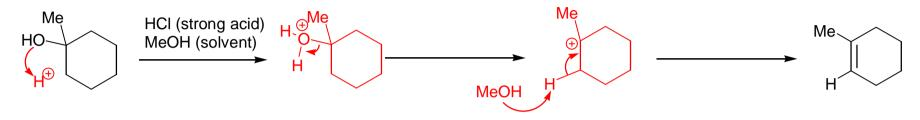


Sometimes multiple products are formed (irrespective of mechanism):



## Formation of alkenes by elimination of alcohols:

Her is a mechanism for an E1 reaction:

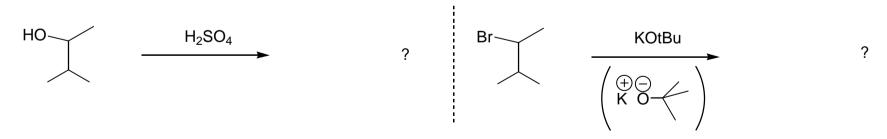


Why is acid needed when the alcohol is the leaving group – why can't we rely on a base? A: Because the OH would be deprotonated!

What other alkene product can be formed, and how?

A: You would also get the exocyclic alkene – by deprotonation of the methyl group.

Try writing mechanisms and predicting products for the reactions below:



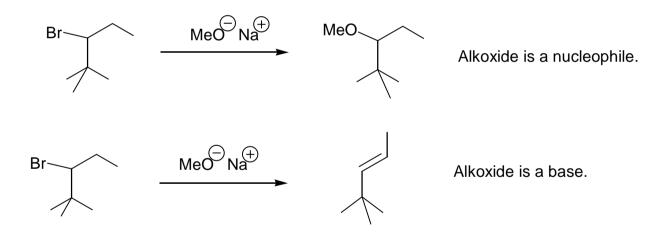
 $E1_{cb}$  'conjugate base' is less common mechanism, but important – look it up if you want to know more.

## Substitution vs elimination, base vs nucleophile:

Sometimes a particular substrate can undergo a substitution or an elimination reaction.

The outcome depends on all the factors involved in the reaction;

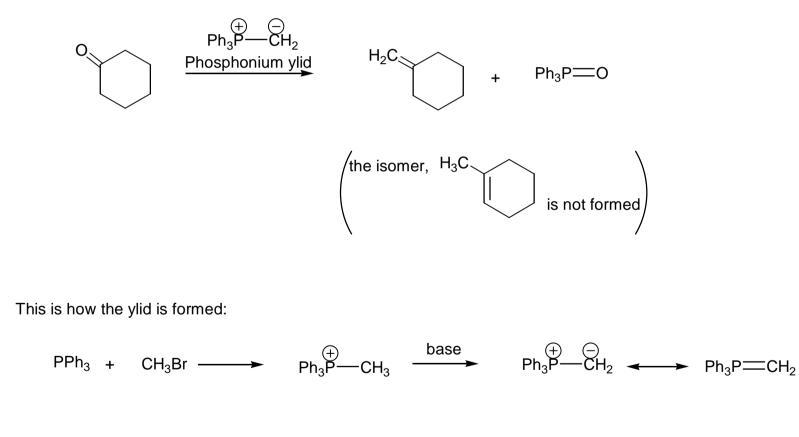
The 'is an alkoxide a nucleophile or a base?' question. Answer - depends what it does:



The most important factor is probably the substrate structure – deprotonation may outpace nucleophilic addition when a substrate is very hindered. Certain substrates cannot undergo elimination reactions.

## Some alternatives to 'simple' elimination – the Wittig reaction:

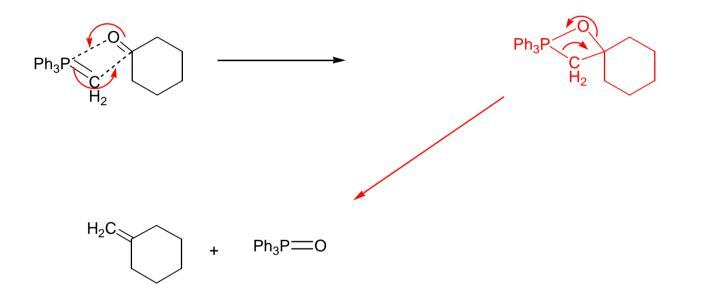
The Wittig reaction is one of a number of reactions that provide a means for controlling where the double bond ends up. You'll learn more about it later.



Key point: this is important – learn it

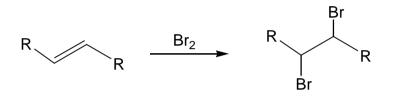
# Some alternatives to 'simple' elimination – the Wittig reaction (this is important – learn it)

Here is the mechanism of the Wittig reaction – it is pretty easy

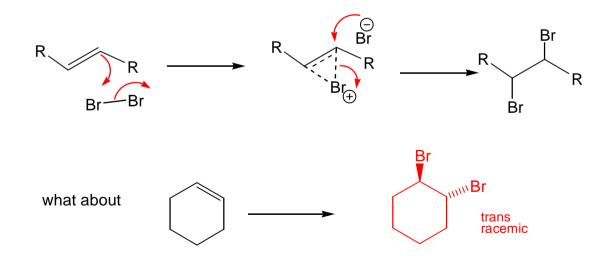


# Addition Reactions – often to alkenes or alkynes. Reactions of alkenes with electrophilic reagents - bromine:

Alkenes are electron rich (in the  $\pi$  system) and react with electrophilic reagents:



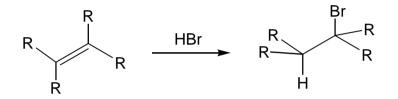
The mechanism is as follows, the intermediate is a <u>bromonium</u> ion:



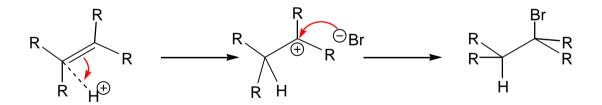
Prof M Wills

# Further additions of electrophiles to double bonds - HBr:

Hydrogen halides (HCl, HBr) also add across double bonds.



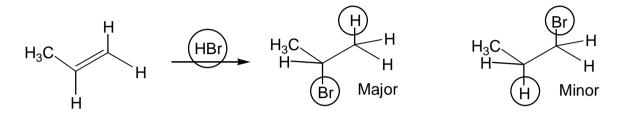
The mechanism involves the addition of a proton first (with the electron-rich alkene), then the bromide. This is logical, because the alkene is electron rich.



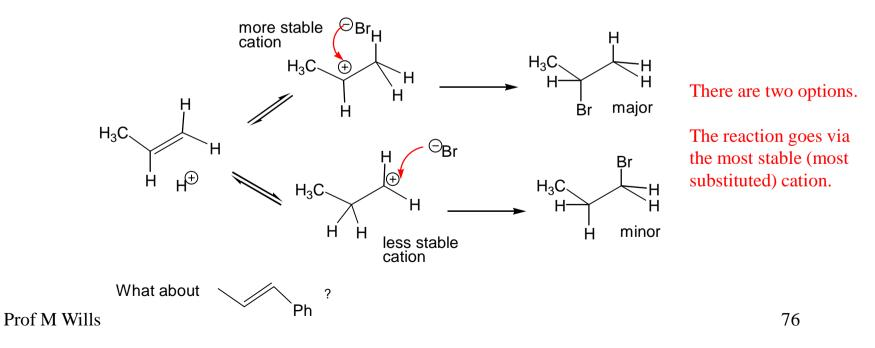
#### Prof M Wills

# Regioselectivity of electrophilic additions to alkenes:

Addition of HCl and HBr (and other acids) across unsymmetric alkenes results in formation of the more substituted halide (via the more substituted cation).

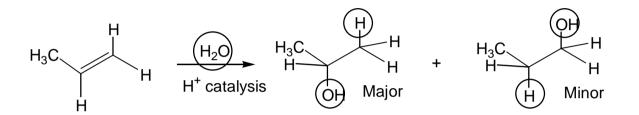


The mechanism involves the addition of a proton first, as before, but in this case the unsymmetrical intermediate has a larger density of positive charge at one end.

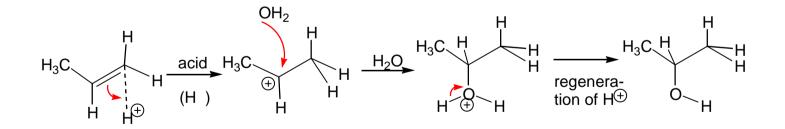


# Acid catalysed hydration (addition of water) to alkenes:

Acid catalysed hydration (addition of water) is a very important reaction of alkenes:



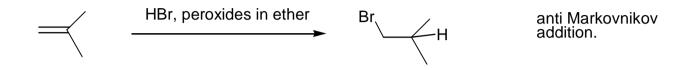
The mechanism involves the addition of a proton first, as before, followed by addition of water, the regioselectivity is the same as for addition of HBr:



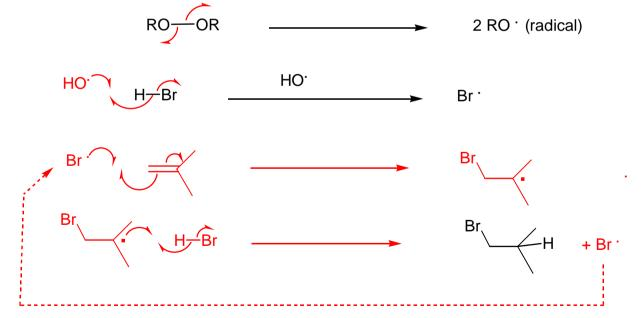
This mode of addition of  $H_2O$  is referred to as '<u>Markonikov</u>' selectivity (i.e. formation of the MOST substituted alcohol via the MOST substituted cation.

Prof M Wills

# Radical reactions of alkenes: HBr in diethylether containing peroxides.



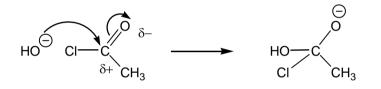
Mechanism (Clayden et al p 1033-1035) –it's a little more complex than the usual addition mechanism:



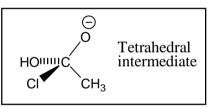
Prof M Wills

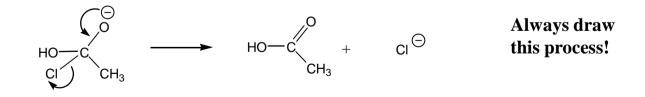
# Reactions with carbonyl groups can result in substitution OR addition. And the substitution does not go via an $S_N^2$ mechanism!

An interesting reaction happens when a nucleophile (let's use hydroxide again) attacks a carbonyl group (a C=O bond) which also contains a leaving group. The hydroxide is attracted to the partial positive charge on the carbon atom of the C=O bond:



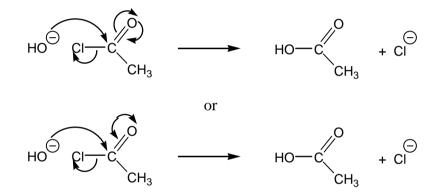
The initial product is called the 'tetrahedral intermediate', because it is an intermediate, and has a tetrahedral shape! It is not stable, and reacts on as shown below:





# Mechanism and 'arrow pushing'.

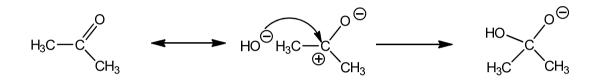
The reaction can be abbreviated into one step:



Remember that you must illustrate that the tetrahedral intermediate is involved in the reaction.

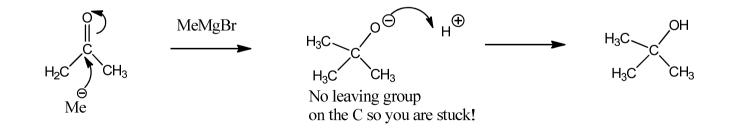
Mechanism and 'arrow pushing'.

Something to avoid: You may have seen a carbonyl addition mechanism illustrated like this:



My advice would be to avoid (unlearn) this two-step process, since the it does not properly reflect the true mechanism of the reaction. I.e. the C=O bond does not actually break ahead of nucleophilic addition.

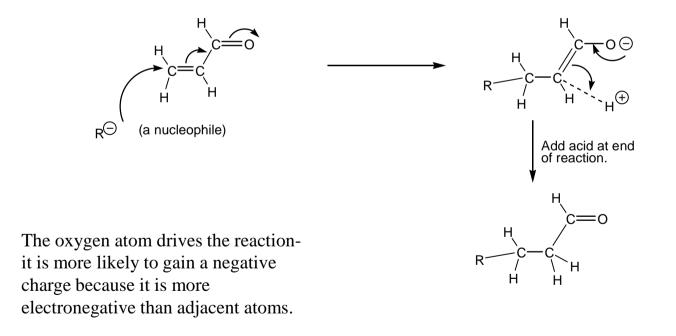
If there is not a leaving group on the tetrahedral intermediate then the overall result will be addition, after protonation of the newly-formed alkoxide:



# Mechanism and 'arrow pushing' – addition to C=C bonds by nucleophiles can sometimes happen – if there is an electron-withdrawing group nearby.

The polar effects of C=O bonds can be transmitted through adjacent C=C bonds, e.g.

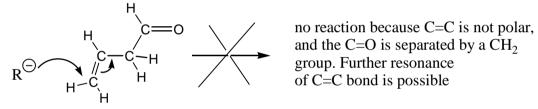
An enone: (a compound with a directly linked C=C and C=O double bond) can react with a nucleophile at either the C of the C=O bond or at the C at the end of the C=C bond. This is called conjugate addition, 1,4-addition and/or 'Michael' addition.



# Mechanism and 'arrow pushing' – limits to conjugation.

Note: Resonance/delocalisation involves a movement of charge and electron pairs through unsaturated bonds. It is not possible to extend the electron movement through a saturated atom. (a saturated carbon atom is one attached to a total of four other C or H atoms)

e.g.



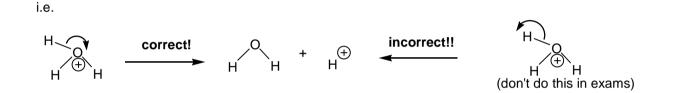
Summary:

Mechanistic arrows illustrate the movement of a pair of electrons in a molecule. They also show the movement of negative formal charge.

# Mechanism and 'arrow pushing' - a few last bit of advice.

Final tips on arrow pushing:

a) remember that curly arrows show the movement of pairs of electrons (and negative formal charge). Any concerted movement of atoms is entirely coincident.



b) Mechanistic arrows 'flow' in a head-to-tail fashion (radicals are different - see next page):



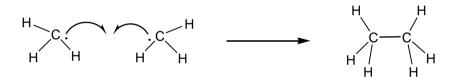
c) Never have 5 full bonds to carbon (this means 10 electrons around it). If you end up with a mechanism a five-bond carbon then think again.

d) Check that the sum of charges in products equals that of the reagents.

# Mechanism and 'arrow pushing' – the special case of radical reactions.

<u>Radical reactions</u> are different, and involve the use of different arrows (sometimes called 'fishhooks'. Radical reactions are relatively underdeveloped in synthetic chemistry compared to nucleophile/electrophile reactions, but are becoming more popular.

E.g. each C atom is surrounded by 7 electrons, one comes from each partner to form a bond.

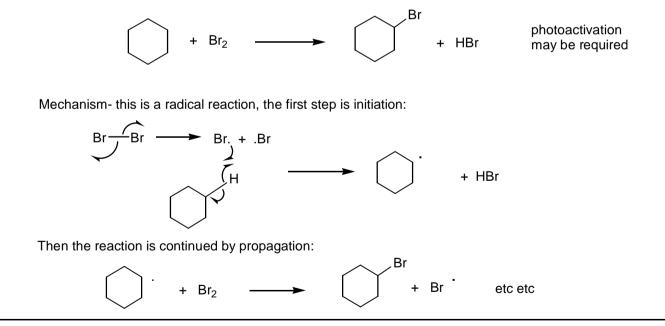


Carbon -carbon bonds (av. 339 kJ/mol) tend to strong and do not easily cleave in a homolytic manner to give radicals. Other elements with weaker element-element bonds favour this process, e.g. Si-Si (188 kJ/mol), N-N (159 kJ/mol), O-O (138 kJ/mol).

# **From here on there is a review of the structure and reactivity of specific functional groups** – I don't care if some of this repeats what you have already seen, the reiteration is valuable.

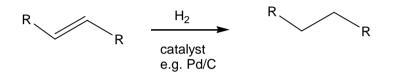
**Alkanes -** the most basic of all organic compounds, composed of only C and H, with no functional groups. General formulae  $C_nH_{2n+2}$  (unless cyclic in which case it is  $C_nH_{2n}$ ).

Alkanes are generally quite unreactive and it is difficult to promote reactions at any particular position on them. The bonds are not especially polarised. Radical reactions with halides can be useful:

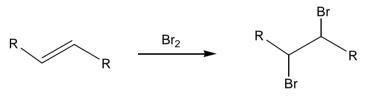


Alkenes/Alkynes contain reactive double and triple bonds respectively,

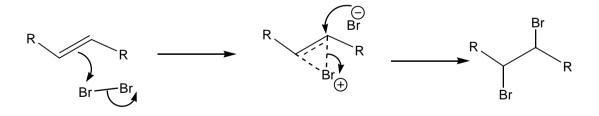
They can be reduced to alkanes by hydrogenation



They are electron rich (in the  $\pi$  system) and react with electrophilic (electron-loving) reagents:

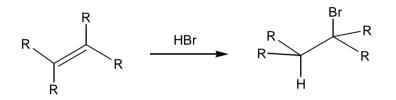


The mechanism is as follows, the intermediate is a <u>bromonium</u> ion:

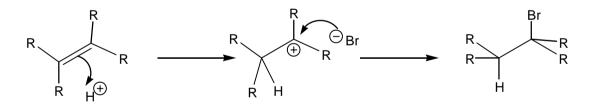


# **Alkenes/Alkynes**

Hydrogen halides (HCl, HBr) also add across double bonds.

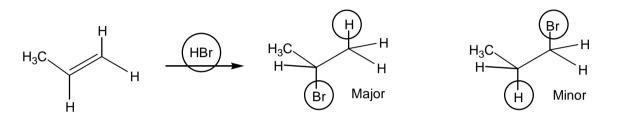


The mechanism involves the addition of a proton first (with the electron-rich alkene), then the bromide.

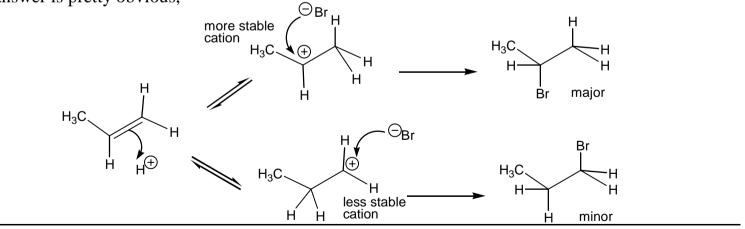


#### **Alkenes/Alkynes**

Addition of HCl and HBr (and other acids) across unsymmetric alkenes results in formation of the more substituted halide (via the more substituted cation).

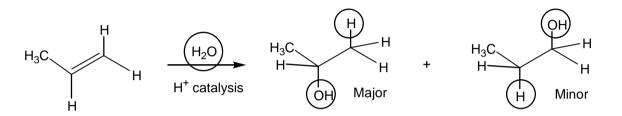


The mechanism involves the addition of a proton first, as before, but in this case the unsymmetrical intermediate has a larger density of positive charge at one end. If you don't understand why the secondary bromide is the major product then you have a big problem and you need to revise again or ask your tutor, as the answer is pretty obvious,

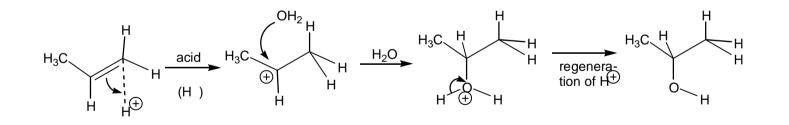


# Alkenes/Alkynes

Acid catalysed hydration (addition of water) is a very important reaction of alkenes:

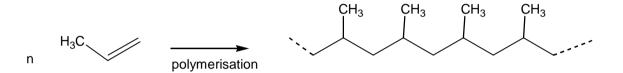


The mechanism involves the addition of a proton first, as before, followed by addition of water, the regioslectivity is the same as for addition of HCl:

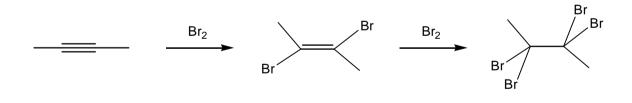


# Alkenes/Alkynes

Another important reaction of alkenes is *polymerisation* : more information to follow, obviously...



Alkynes are capable of many of the same reactions as alkenes, but twice if enough reagent is used, e.g. addition of bromine:

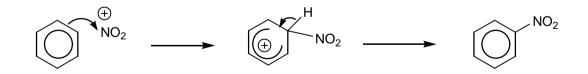


#### Aromatic compounds:

Aromatic compounds are stable cyclic systems of conjugated double bonds. There must be 2n+1 double bonds for the system to be stable. You can illustrate them in two ways, the first of which is more accurate. The structure consists of a system of six sigma ( $\sigma$ ) bonds with a  $\pi$  bond system on top which derives from the p orbitals. The carbon atoms are sp<sup>2</sup> hybridised:

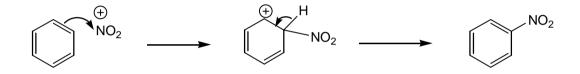


Aromatic compounds are stable to many reactions such as hydrogenation (unless very high pressures are used), polymerisation, etc. However they are also *electron rich*, and as a result <u>electrophilic</u> <u>substitution</u> is a very important reaction. The example below shows nitration of a benzene and the mechanism is always as shown below. Learn it!!



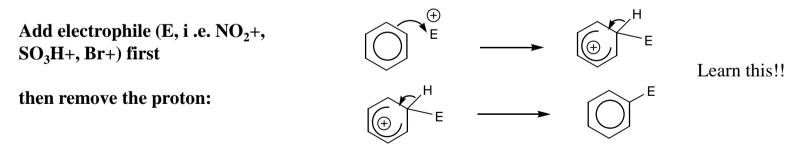
# Aromatic compounds – add the electrophile first!!!!:

You may also see the electrophilic substitution mechanism illustrated for the 'localised' version (sorry about the old terminology). Although not a true representative of the real structure, it is a little easier to see how the electrons are moving in this example:



Other important reactions of aromatic compounds include bromination and sulfonylation.

Remember- the mechanism is always the same:



# Alcohols:

Alcohols are characterised by the presence of the OH group. Many are encountered in daily life, especially ethanol ( $CH_3CH_2OH$ ). Many are used as solvents. All alcohols should be considered toxic and hndled with care.

Reactions of alcohols:

i) Removal of a proton to form an alkoxide. The proton on oxygen is by far the easiest to remove:

$$\begin{array}{c} & & & \\ & & & & \\ & & & \\ & & & & & \\ & & & & \\ & & & & \\ & & & & \\ & & & & & \\ & & & & \\ &$$

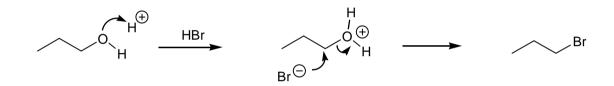
Alkoxides can also be formed by reaction with sodium:

$$\wedge$$
  $H$  + Na  $\rightarrow$   $0^{\bigcirc}$  Na  $+$  H<sub>2</sub>

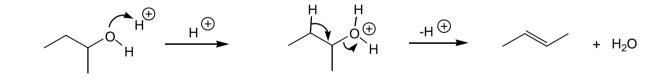
**Alcohols:** 

Reactions of alcohols cont...:

ii) The OH group can be substituted by another group, however acid catalysis is usually essential in order to turn the alcohol into a good leaving group:



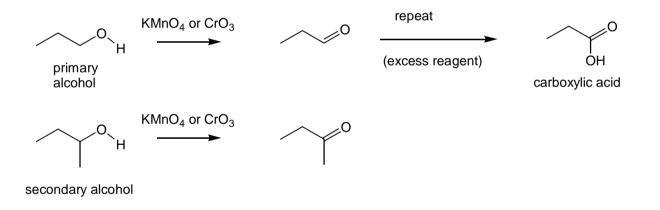
iii) Elimination of water leads to the formation of alkenes - again the use of acid is essential:



# Alcohols:

Reactions of alcohols cont...:

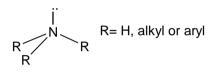
iv) Oxidation of alcohols leads to the formation of aldehydes, carboxylic acids (from primary alcohols) and ketones (from secondary alcohols):



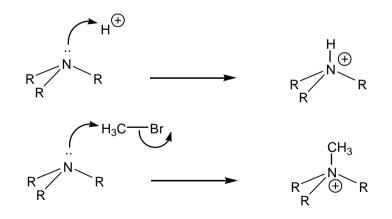
# Please make a mental note of the above OXIDISING reagents

## Amines:

These are nitrogen-containing compounds in which the nitrogen is attached to alkyl or aryl groups only (if N is attached to C=O then the compound is called an AMIDE). The reactivity of amines is dominated by the lone pair on the nitrogen atom, which has a *tetrahedral* shape:



The lone pair is very reactive. It may be protonated (above) or alkylated (below) in which case an ammonium cation is formed:



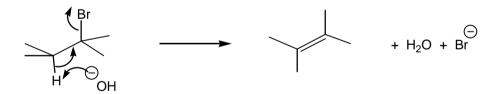
### Alkyl halides:

Alkyl halides contain F, Cl, Br or I and are very important synthetic reagents. Their structure and reactivity is dominated by the polarity of the C-X (X=halide) bond.

$$R_{R}^{X \delta^{-}}$$
 (X = F, Cl, Br, I)

Reactions of halides:

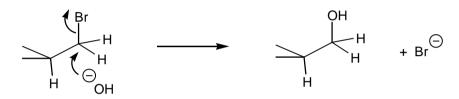
i) Elimination of HX (e.g. HBr) - a useful method for alkene formation:



In some cases, more than one product may be formed in an elimination. The major product depends on the exact reaction conditions used.

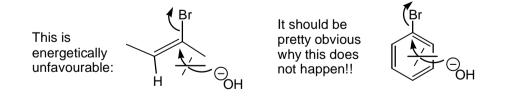
# Alkyl halides:

ii) Substitution reactions - replacement of the halide with another group is a common reaction. Again the reaction is guided by the polarity of the C-X bond (C-Br in the case below):



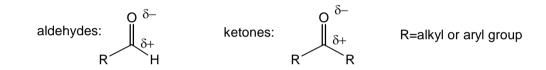
The balance between substitution and elimination is often a close one and depend upon many factors, including the structure of the substrate and the other reagents, the solvent, temperature etc.

You should also be aware that substitution reactions are not observed at sp<sup>2</sup> C atoms (i.e. on alkenes and aromatic compounds):



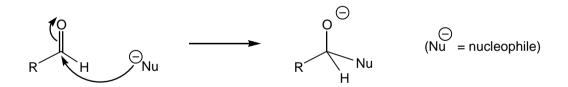
# Aldehydes and Ketones:

Aldehydes and ketones contain polarised C=O bonds, which dominate their properties and reactivity.



Reactions of aldehydes and ketones:

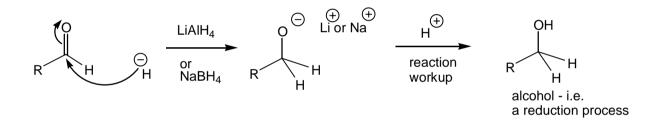
i) Addition of nucleophiles is a very common reaction:



What happens next depends on the nature of the nucleophile which has been used.

# Aldehydes and Ketones:

If the nucleophile is hydride (H<sup>-</sup>) from, for example, lithium aluminium hydride or sodium borohydride then the protin (after quenching with acid of course) will be an alcohol. Please make a mental note that hydride sources such as lithium aluminium hydride or sodium borohydride are <u>reducing</u> agents.

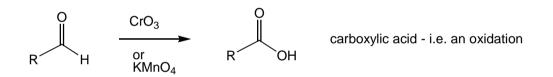


The reduction of ketones in the same way results in the formation of secondary alcohols

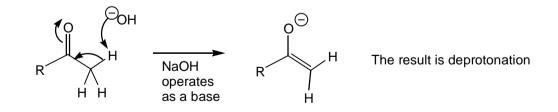
The addition of the carbocation part of common organometallic reagents (see later) also results in the formation of alcohols.

# Aldehydes and Ketones:

ii) The oxidation of aldehydes results in formation of carboxylic acids, as shown below. Ketones are resistant to oxidation by the reagents shown. Remember, as you have seen before, chromium trioxide and potassium permanganate are **oxidising** agents.

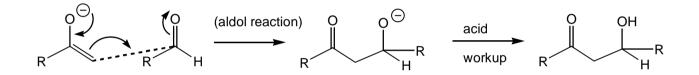


iii) <u>Enolisation</u>: The final key reaction of aldehydes and ketones is deprotonation on the carbon atom next to the C=O bond (but **not** at the C of the C=O bond itself, OK). This is **really important** so learn it!!

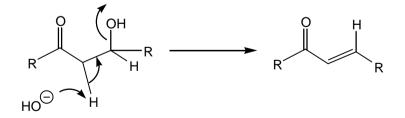


## Aldehydes and Ketones:

The resulting anion, an *enolate*, is very reactive and adds to other reagents, such as another molecule of ketone or aldehyde (the aldol reaction):

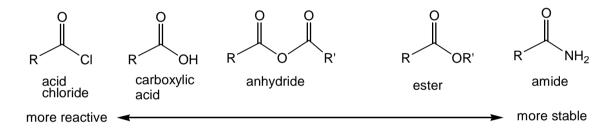


The aldol reaction is a very important reaction for C-C bond formation. The reaction can be catalysed by acid or base and sometimes a mole of water is eliminated.



# Carboxylic acids and their derivatives

Carboxylic acids and derivatives thereof look like aldehydes and ketones but exhibit a very different reactivity pattern. Some examples are shown below:

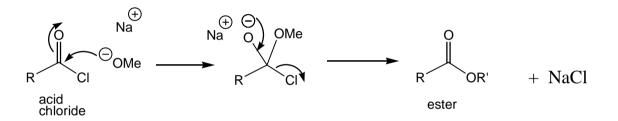


Carboxylic acids are moderately acidic, but not really very strong compared to mineral acids such as HCl and  $H_2SO_4$ . Ethanoic acid is about  $10^{11}$  times as acidic as an alcohol such as ethanol, but HCl is about  $10^{15}$  times stronger still (see the section in minimodule A3 on acidity).

The derivatives shown above can all be interconverted through a substitution process. The only limitation is that the product should be more stable than the starting material. The mechanism is always the same and is shown on the next slide.

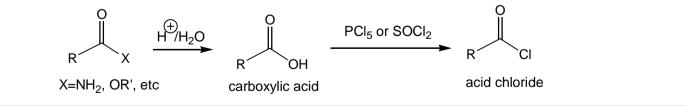
#### Carboxylic acids and their derivatives

Mechanism of interconversion of carboxylic acid derivatives. The example below is for the conversion of an acid chloride to an ester using sodium methoxide – you've seen it before:



In some cases the reaction can be promoted by the use of acid catalysis (not illustrated).

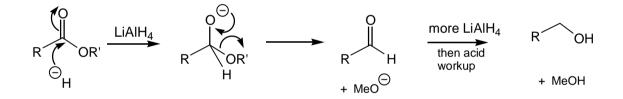
When it is necessary to generate a more reactive derivative, any compound can be hydrolysed to a carboxylic acid (strong aqueous acid) and then to an acid chloride using either phosphorus pentachloride or thionyl chloride (SOCl<sub>2</sub>). Can you work out the mechanisms?



Professor M. Wills

Esters  
many esters have pleasant odours:  
$$R = CH_3, R'=C_5H_{11} \text{ bananas} \\ R = C_3H_7, R'=C_2H_5 \text{ pineapples} \\ R = C_3H_7, R'=C_5H_{11} \text{ apricots} \\ R = CH_3, R'=C_8H_{17} \text{ oranges} \\ R = C_4H_9, R'=C_5H_{11} \text{ apples} \end{cases}$$

Esters are already at a very high oxidation level. Reduction of esters results in the formation of two alcohols, by the mechanism shown:



# Amides

Amides are very stable compounds. Hydrolysis with strong aqueous acid converts amides to carboxylic acids. Reduction with lithium aluminium chloride is a useful reaction which leads to the formation of amines:

$$R$$
  $NH_2$   $LiAlH_4$   $R$   $NH_2$ 

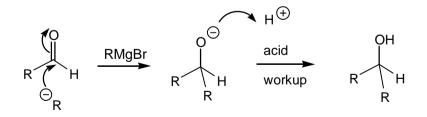
# **Organometallic Reagents**

Organometallic compounds contain a mixture of organic and metallic groups in a covalently (or partly covalently) bonded system. Of these the most common and widely used are based on lithium, magnesium, zinc and copper. Magnesium-based systems are also called *Grignard* reagents (pronounced 'grin-yard').

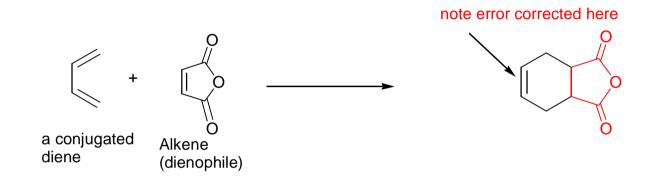
Grignard reagents are prepared by the reaction of metallic magnesium with an alkyl or aryl bromide.

$${}^{R}_{Br} \xrightarrow{Mg} {}^{R}_{MgBr} \equiv {}^{\bigcirc \oplus}_{R MgBr}$$

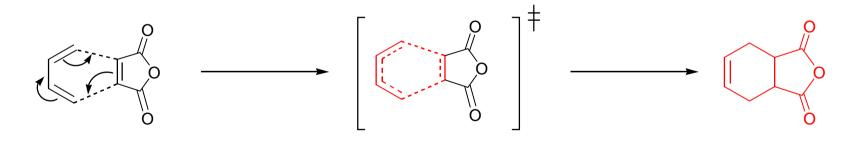
As far as reactions are concerned it is useful to think of these compounds as a negative alkyl group and a positive counterion. The alkyl group is a powerful nucleophile. Reactions with C=O containing compounds lead to formation of alcohols:



Now for a few specialised reations: Cycloaddition reactions of alkenes: The Diels-Alder reaction.



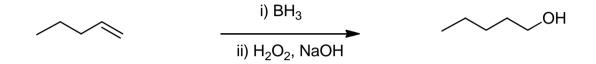
Reaction is concerted i.e. all bonds are formed and broken at the same time:



Stereochemistry: Bonds are formed on one face of the alkene, hence there is a high degree of stereocontrol. Prof M Wills

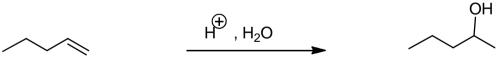
#### Alkene hydroboration reaction (important)!

Overall reaction (reagents to be added):



WHY IS IT IMPORTANT ....? See below...

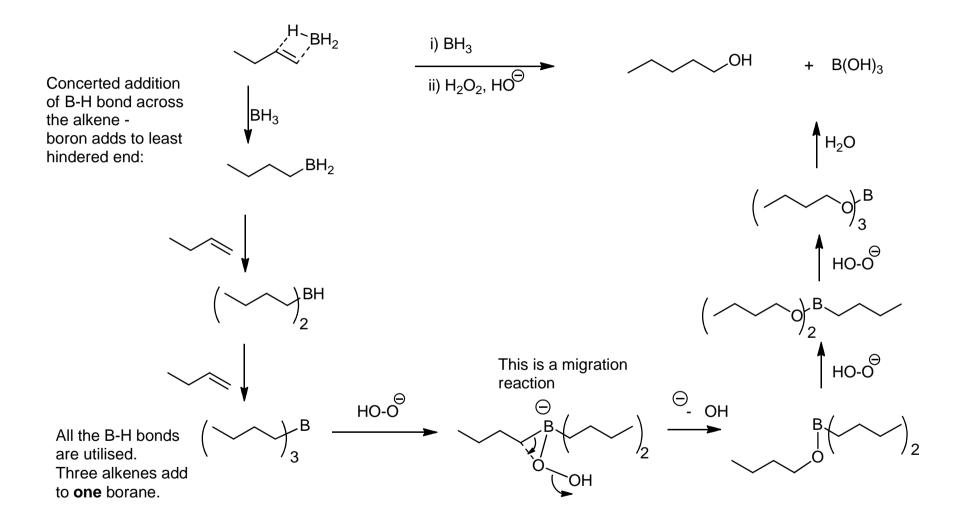
What happens if you carry out acid-catalysed hydration (addition of water)?



You get the secondary alcohol!

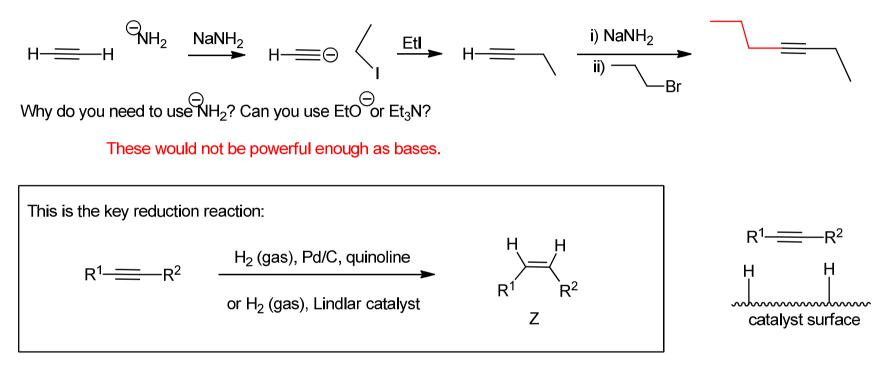
But if you WANT the primary alcohol you need to use hydroboration...

#### Hydroboration mechanism – don't be intimidated, it isn't that bad:



## Reduction reactions of alkenes: and alkynes, stereochemistry – formation of cis alkenes by hydrogenation.

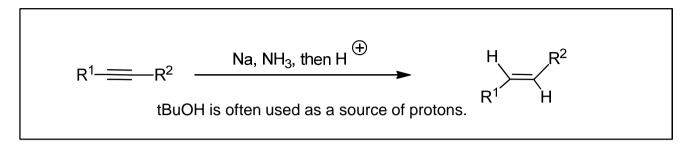
First you need to make a substituted alkyne:



Why is the quinoline added to the catalyst? What happens if you do not add it? You get reduction right down to the alkane.

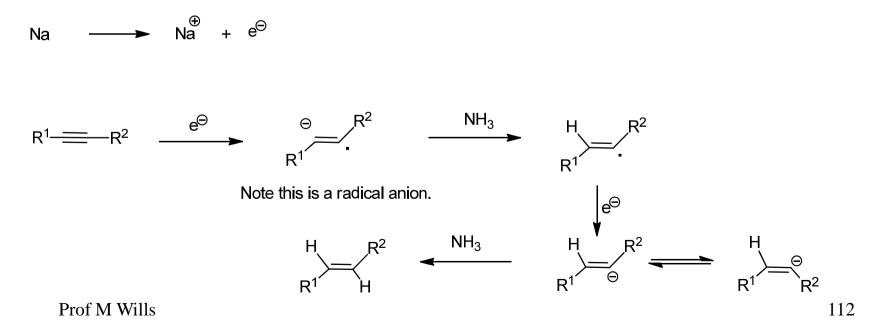
The reduction takes place on a surface, and the hydrogen is transferred to one side of the alkyne, hence the Z (sometimes called cis) product. Prof M Wills

#### trans Alkenes can also be formed from alkynes:




This is commonly known as 'reducing metal' reduction. It works by a mechanism in which 'electrons' are generated from the metal. Li, K and Mg are also sometimes used.

Here is the mechanism:



## Reduction of alkenes to alkanes – hydrogenation most commonly used:

Commonly used Metals: Pd, Rh, Ru, Ir, Commonly used Supports: Carbon (graphite), silica

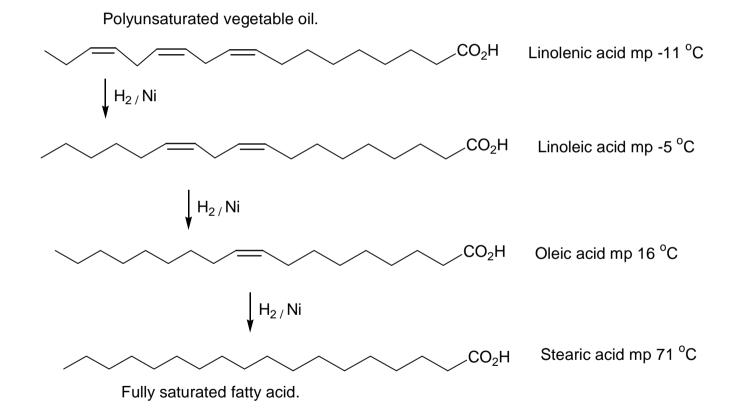




Stereochemistry is important

## Hydrogenation of alkenes to make margarine:

Polyunsaturated fats are regarded as healthier than saturated ones but tend to be liquids so They are partially hydrogenated to make margarine – solid but still with double bonds in..

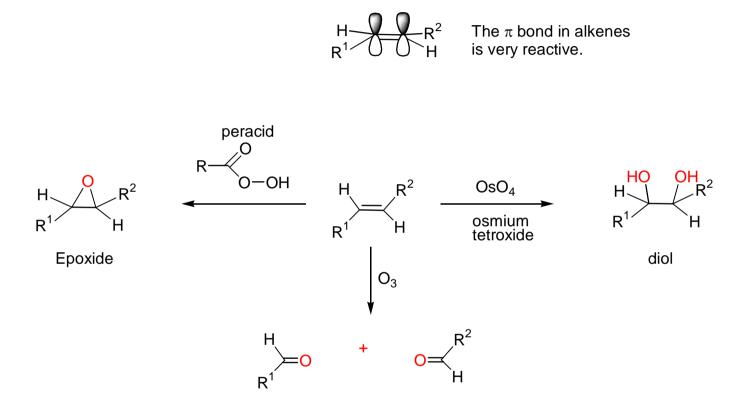


Prof M WillSaturated fats have high melting points because they pack more efficiently.

114

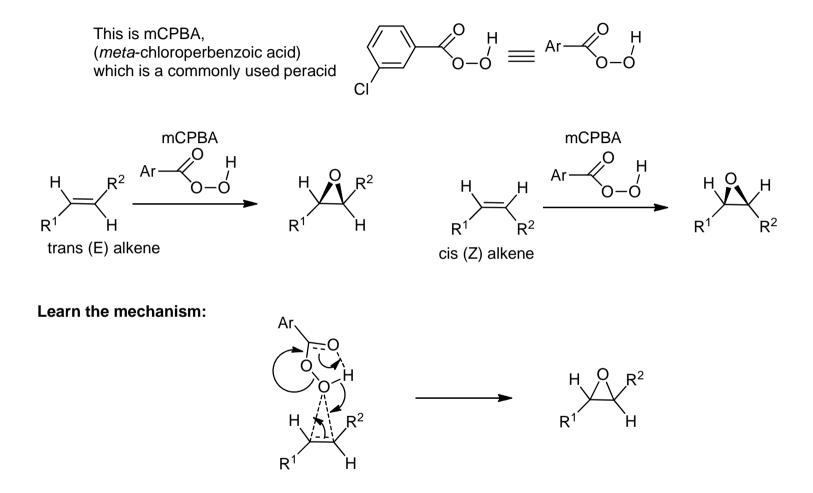
## Alkene oxidation reactions:

Alkene oxidation reactions can give epoxides, diols, or even ketones from complete cleavage of the alkene.



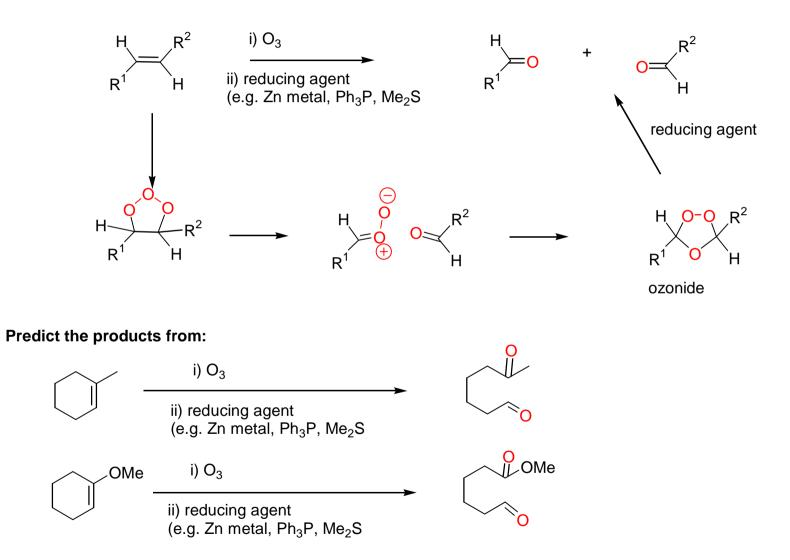
What is the structure of ozone? Look it up Why might these products be useful?

### Epoxidation of alkenes using peracids:



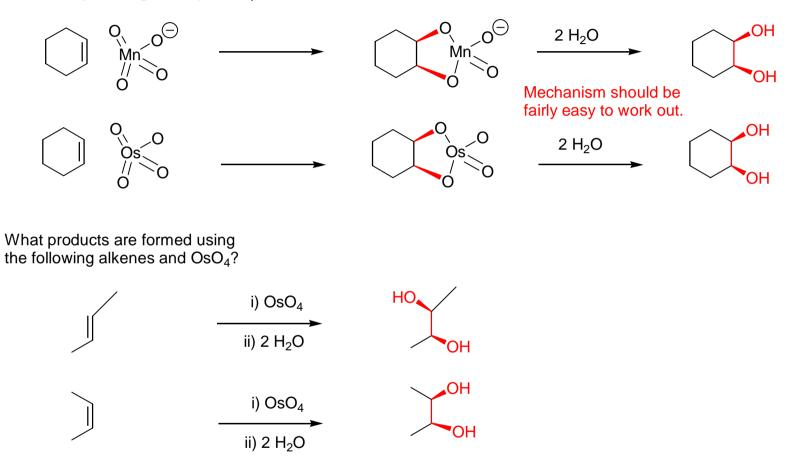
This is one of the best mechanisms!

#### Ozonolysis of alkenes cleaves the double bond:



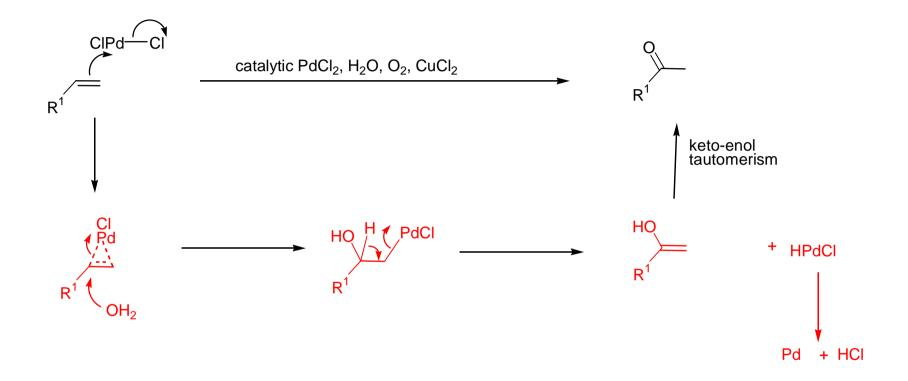
## Alkene dihydroxylation:

Potassium permanganate (KMnO<sub>4</sub>)



Note  $-OsO_4$  is expensive and very toxic. Better to use it catalytically (how would you do this?).

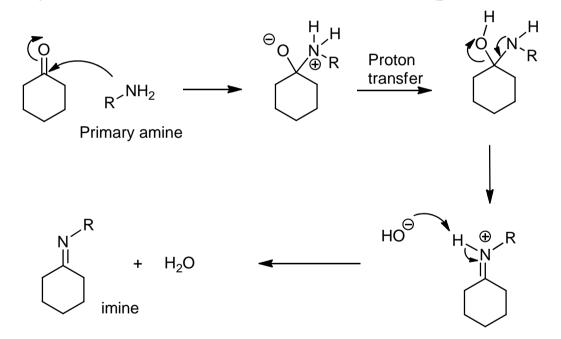
## The Wacker Oxidation:



This is a commercial reaction used on a large scale in industry. The  $CuCl_2$  and  $O_2$  reoxidise the  $PdCl_2$  (Pd is expensive).

# Some special reactions you need to know the mechanisms of:i) Forming an imine from reaction of a ketone/aldehyde and a primary amine.

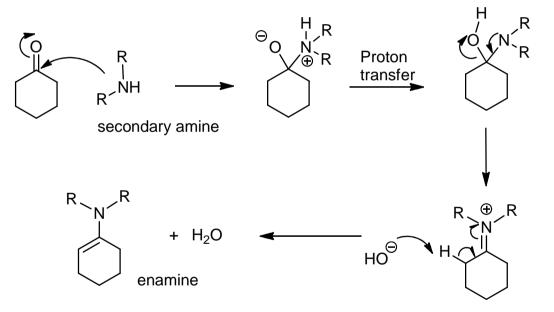
(it is actually difficult for me to overstate how important this is!)



This is not a complex mechanism. Note it is a condensation.

The reaction can be catalysed by acid, in which case the first step is protonation of the ketone. The non-catalysed version is illustrated. Some special reactions you need to know the mechanisms of. ii) Forming an enamine from reaction of a ketone/aldehyde and an secondary amine.

Basically the same reaction as before, but with a secondary amine – in the last step, a proton is removed from C.

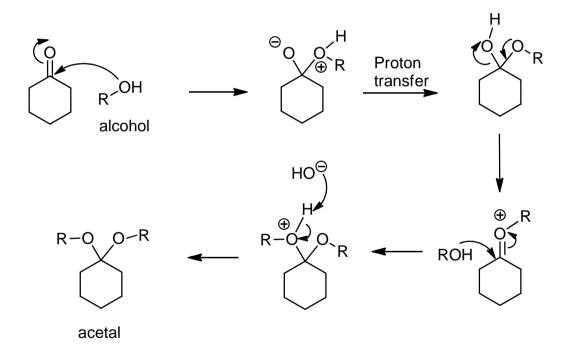


Again it is a condensation, and can be catalysed by acid, in which case the first step is protonation of the ketone.

The non-catalysed version is illustrated.

Some special reactions you need to know the mechanisms of. iii) Forming an acetal from a ketone/aldehyde and two alcohols.

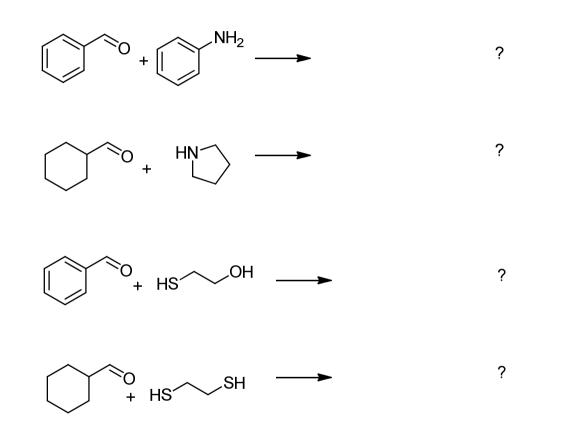
This is again a really important reaction:



Again it is a condensation, and can be catalysed by acid, in which case the first step is protonation of the ketone.

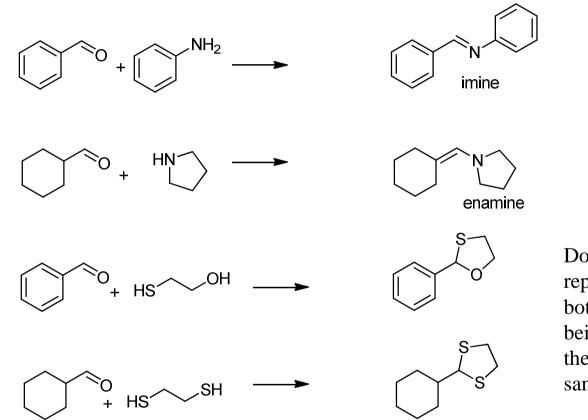
The non-catalysed version is illustrated.

Some special reactions you need to know the mechanisms of. Now try writing down the products of the following reactions:



The results are on the next slide, but you will get a much better learning experience if you have a try first before looking.

Some special reactions you need to know the mechanisms of. Here are the answers:

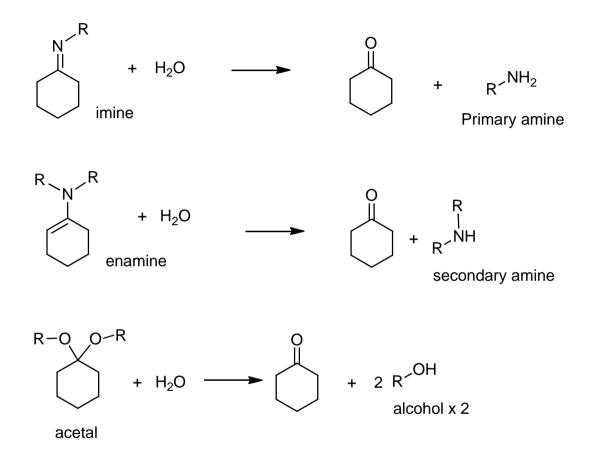


Don't be confused by replacement of O by S, or by both nucleophilic groups being in the same molecule – the mechanism is just the same.

If you didn't get them right then it is probably because you didn't *understand* the mechanisms. Revise the mechanisms and try again.

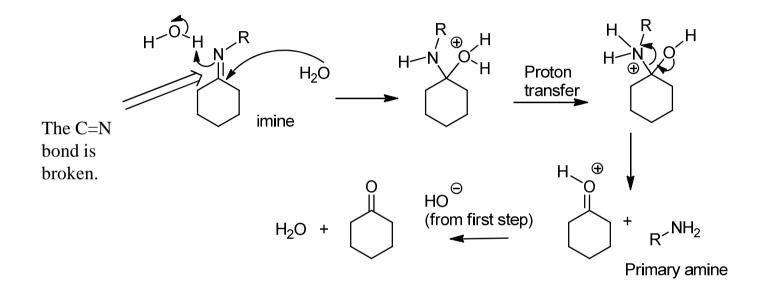
•

### The reactions are also reversible:



Have a go at writing the mechanisms (I would expect you to be able to do them). The answers are on the next few slides, but again you are going to get minimal benefit if you just look at them without attempting the questions. So have a go...

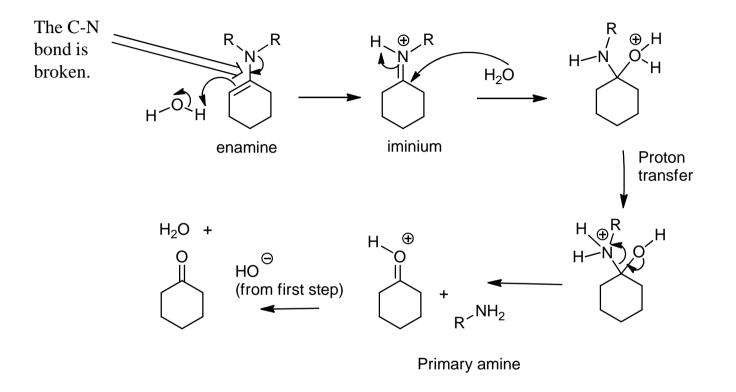
#### Imine hydrolysis:



This is not a complex mechanism. Note it is a hydrolysis!.

The reaction can be catalysed by acid, in which case the first step is protonation of the imine. The non-catalysed version is illustrated.

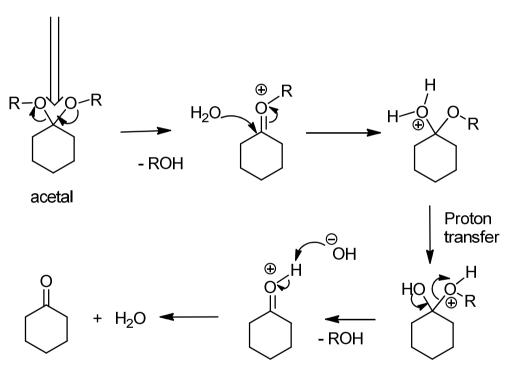
## Hydrolysis of an enamine



Again it is a hydrolysis, and can be catalysed by acid, in which case the first step is protonation of the enamine, pretty much as shown above. The non-catalysed version is illustrated.

### Hydrolysis of an acetal:

The C-O bonds are broken.



Again it is a hydrolysis, and can be catalysed by acid, in which case the first step is protonation of one of the oxygens on the acetal.

The non-catalysed version is illustrated.