
# EGG ROLL CHICKEN CAESAR

YIELO: 1 PORTION





### **INGREDIENTS**

1 Minh® 3 oz. Chicken Egg Roll

2 cups Lemon Marinated Kale  $\frac{1}{4}$  cup Red Onion, julienned

2 Tbsp. Caesar Dressing, prepared

1/4 cup Parmesan, fresh, shaved

1 tsp. Capers, prepared

1 tsp. Flat-Leaf Parsley, chopped

#### DIRECTIONS

- 1. Fry the egg roll per manufacturer instructions, then slice it into six even slices.
- In a small bowl, toss the marinated kale and red onion in the Caesar dressing, then plate into a medium salad bowl.
- 3. Top the dressed kale with the egg roll slices, shaved Parmesan, capers and chopped parsley.

# CHICKEN FRIED RICE

YIELD: ABOUT B PORTIONS





#### **INGREDIENTS**

3 lbs. (one bag) Minh® Fried Rice (thawed)

1/4 cup Canola Oil

4 oz. Mushrooms, fresh, sliced

4 Eggs, fresh, whole

1 lb. Chicken, fully cooked, diced
4 oz. Bean Sprouts, fresh (optional)
8 Minh® 3 oz. Chicken Egg Rolls

#### **DIRECTIONS**

- 1. Heat oil in a large wok or fry pan until it simmers.
- 2. Add mushrooms and cook until tender.
- **3. Add** eggs and scramble with mushrooms; cook until eggs are soft scrambled.
- **4. Stir in** chicken, fried rice and bean sprouts; cook until thoroughly heated.
- 5. Serve with Minh® chicken egg roll.

# POTSTICKER SOUP

YIELD -1 PORTION





### **INGREDIENTS**

3 **Minh®** Pork (69156) Potstickers 12 oz. Chicken Stock, low sodium

2 tsp Soy Sauce

2 ½ oz. Bok Choy Cabbage, leaves chopped

and stems thinly sliced

2 Tbsp Carrots, peeled and shredded

1/4 cup Dry Sherry or Chinese Cooking Wine

1 tsp Ginger, fresh and grated 1/2 tsp Sesame Oil, toasted

#### DIRECTIONS


- 1. Bring chicken stock and 2 tsp of soy sauce to a boil in large saucepan.
- 2. Reduce heat. Add potstickers, bok choy, carrots and gently simmer for 6 minutes, then remove with slotted spoon and set aside.
- 3. Stir in sherry and ginger, then simmer 1 minute.
- 4. Pour soup into a bowl.

## NOODLE SALAD WITH SPRING ROLLS

-1 PORTION

YIELD





#### **INGREDIENTS**

#### For Salad:

3	Minh® Vegetable Spring Rolls
2 Tbsp	Red Bell Pepper, seeded, julienned
2 Tbsp	English Cucumber, seeded, julienned
2 Tbsp	Carrots, peeled and julienned
$1\frac{1}{2}$ oz.	Bean Sprouts
1 Tbsp	Green Onions, sliced

Nuoc Cham sauce, see recipe at left  $1\frac{1}{2}$  oz. Rice Sticks (aka rice vermicelli)

1/<sub>2</sub> oz. Rice Sticks (aka rice vermice) 1/<sub>3</sub> cup Iceberg Lettuce, shredded Limes, cut into wedges 4 Thai Basil leaves

4 I hai Basil leaves 4 Mint Leaves

#### **DIRECTIONS**

- 1. Preheat fryer to 350°F.
- 2. Bring 6 cups of water to boil.
- 3. Cut vegetables and set aside.
- 4. Combine Nuoc Cham ingredients and whisk together until sugar is dissolved, set aside.
- 5. Once the water is boiling, pour it over rice noodles in a large bowl.
- 6. Cover bowl and let steep for five minutes, or until the noodles are tender. Drain thoroughly.
- 7. Fry the spring rolls according to package instructions. Remove and place on paper towels to drain and cool 2 minutes.
- 8. Place lettuce into bowl, top with noodles, garnish with vegetables and then top with Nouc Cham and lime segments.
- 9. Once cool enough to handle, cut each spring roll into 3 pieces.
- 10. Arrange 9 spring roll pieces around the noodles on the salad bowl.
- 11. Pour Nuoc Cham over entire salad, top with fresh basil and mint, and serve.


 $\hbox{@2017 Schwan's Food Service, Inc. All Rights Reserved. SFE3138}\\$ 

For more inspiration, visit SchwansFoodService.com/Minh

# TERIYAKI EGG ROLL STIR-FRY

YIELD -1 PORTION





#### **INGREDIENTS**

Minh® 3 oz. Chicken Egg Roll
Minh™ Less Sodium Teriyaki Sauce
Peanut Oil
Sesame Oil
Yellow Bell Pepper, cored, seeded,
and julienned
Red Onion, thinly sliced
Yellow Squash, half-moon sliced
Broccoli Florets, small
Carrots, peeled and shredded
Tofu, firm, cut into large chunks
Garlic, minced
Bean Sprouts
Black pepper, freshly ground
Kosher Salt

#### **DIRECTIONS**

- 1. Preheat fryer to 350°F.
- 2. Fry egg roll for 8 minutes. When cool enough to handle, cut egg roll into 5-6 pieces.
- 3. In a wok or large skillet, heat peanut and sesame oils over high heat until almost smoking.
- 4. Add the pepper and onion while stirring constantly.
- 5. While continuing to stir, add successively the squash, broccoli, carrots, tofu, garlic, and teriyaki sauce.
- 6. Cook, stirring constantly for 2 minutes.
- Add the sprouts, black pepper, and salt and cook, stirring, until crisp-tender, about 2 minutes more. Gently mix in the cut egg rolls and serve immediately.


©2017 Schwan's Food Service, Inc. All Rights Reserved. SFE3137

For more inspiration, visit SchwansFoodService.com/Minh

## TWICE STUFFED EGG ROLLS

YIELD -1 PORTION





### **INGREDIENTS**

1 Minh® 3 oz Egg Roll-any variety Minh® Dipping Sauces:

Sweet & Sour, Teriyaki, Kung Pao, Orange, Szechwan Your favorite toppings such as:

Diced or Pulled Chicken, Pork, or Beef
Roasted Diced Vegetables:
Mushrooms, Asparagus, Zucchini, Corn
Black or Green Olives, diced
Green Onions, minced
Caramelized Onions
Bell Peppers, roasted, seeded, diced
Bacon, fully cooked, diced
Shredded Cheeses: Cheddar, Parmesan, Swiss,
Mozzarella, Gouda

### DIRECTIONS

- 1. Preheat fryer to 350°F.
- 2. Fry egg rolls according to package instructions. Once cool enough to handle, split egg rolls horizontally like a hot dog bun, making sure not to cut all the way through the egg roll.
- 3. Spoon in prepared filling, top with shredded cheese and bake at 350°F until cheese is melted. (about 2-3 minutes)
- 4. Serve with your favorite **Minh**™ Less Sodium Sauce.

 $\hbox{@2017 Schwan's Food Service, Inc. All Rights Reserved. SFE3139}\\$ 

For more inspiration, visit SchwansFoodService.com/Minh