

#### HQ studio & showroom

Dofine
Bocht Oosterdiep 45
9641 | Veendam
The Netherlands

T +31 (0)6 504 75 899 info@dofine.nl

www.dofine.nl

#### showrooms

Dofine
Bocht Oosterdiep 45
9641 JJ Veendam
The Netherlands

The Farm
Oude Enghweg 26
1217 JD Hilversum
The Netherlands

The Barn Valtoren 18 1505 RX Zaandam The Netherlands

#### partner showrooms

Orange Doors
Brouwer 2
5711 LD Somere
The Netherlands

Maretti Lighting Bolderweg 7 1332 AX Almere The Netherlands

Alphenberg Leather Grotestraat 180 5141 HD Waalwijk The Netherlands

Daniels Openhaarden Kleiweg 225 - 231 3051 XK Rotterdam The Netherlands

BOUNDLESS COLLECTION

# dofin∈

Dofine is a creative designstudio specialized in wall- and floorfinishes. She works in the upper segment of the interiorworld and therefore she works with very well known Dutch (interior) designers /architects and suppliers from Europe.

Boundless is an innovative product with enormous advantages in contrast to more classic materials such as 'normal' plaster, plastic or wood. Boundless is a particularly light, dimensionally stable, non-flammable and environmentally friendly alternative with endless applications. Many shapes are possible and, thanks to the prefab production process, made quickly.

Boundless forms a seamless whole with plasterboard or plaster and fits perfectly with all standard walls and ceilings.

Our GRG glass fiber reinforced plaster is the perfect product for those who dare to color outside the lines, are looking for creative freedom and opt for a quick approach with special results

- 01. Mix of textures raw (01)
- 01. Mix of textures raw (02)
- 01. Mix of textures raw (03)
- 01. Mix of textures raw (04)
- 03. Inner circle
- 03. Outer circle
- O5. Boundless groove (O1)
- 05. Boundless groover (02)
- 07. Bowow 1/4
- 07. Bowow 2/4
- 07. Bowow 3/4
- 07. Bowow 1
- 09. Boundless light system (01)
- 09. Boundless light system (02)
- 09. Boundless light system (03)
- 11. Smooth endless (O1)
- 11. Smooth endless (02)
- 11. Smooth endless (03)
- 11. Smooth endless (04)
- 11. Smooth endless (05)
- 13. Profile straight
- 13. Profile inner corner
- 13. Profile outer corner
- 15. Finish colors

## **BOUNDLESS PANELS**




#### Mix of textures raw (01)

The use of these boundless panels creates a creative pattern with the combination of <u>circles and squares</u>.

The alternation of coarse and smooth textures provides a rich contrast.

Appearance:	Mo
Material:	Gypsum + finishlaye
Thickness:	40 mi
Usage:	Only indoo
Wet area:	Only indirect






#### Mix of textures raw (02)

A combination of scratched and flat parts creates an exciting effect with this boundless panel. By alternately applying both textures in sleek shapes, an exciting whole is created...

Appearance:	Mo
Material:	Gypsum + finishlaye
Thickness:	40 mr
Usage:	Only indoo
Wet area:	Only indirect






## Mix of textures (03)

By playing with the design of this boundless panel, endless combinations are possible with this completely smooth boundless panel.

Appearance:	Ma
Material:	Gypsum + finishlaye
Thickness:	40 mm
Usage:	Only indoo
Wet area:	Only indirectly

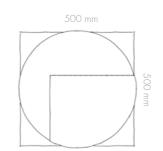




#### Mix of textures (04)

Coarse and smooth textures alternate in this boundless design. Applying the panels in a pattern on the wall creates an exciting yet calm effect.

Appearance:	Mat
Material:	Gypsum + finishlayer
Thickness:	40 mm
Usage:	Only indoor
Wet area:	Only indirectly





## BOUNDLESS PANELS



#### Inner circle

The <u>inner and out circle</u> boundless panels are panels with inner explanatory circles. Perfect to use as a separately panel or in combination with each other.

Appearance:	Mc
Material:	Gypsum + finishlaye
Thickness:	40 mr
Usage:	Only indoo
Wet area:	Only indirectly

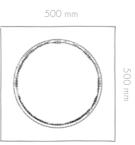




## Outer circle

The <u>inner and out circle</u> boundless panels are panels with inner explanatory circles. Perfect to use as a separately panel or in combination with each other.

Appearance:	Ma
Material:	Gypsum + finishlaye
Thickness:	40 mn
Usage:	Only indoo
Wet area:	Only indirectly





## **BOUNDLESS PANELS**



## Boundless groove (01)

Inspired by ancient Greek architecture, these vertically placed panels with a sloping <u>wavy effect</u> are perfect for making a statement.

Appearance:	Mo
Material:	Gypsum + finishlaye
Thickness:	t.b.s
Usage:	Only indoo
Wet area:	Only indirectly

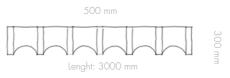




## Boundless groove (02)

These vertically oriented boundless panels with internal semicircles are once again an eye-catching application in any interior.

Appearance:	Mai
Material:	Gypsum + finishlayer
Thickness:	t.b.s.
Usage:	Only indoor
Wet area:	Only indirectly





## **BOUNDLESS CURVES**



#### Bowow 1/4

The bowow boundless panels are available in four different designs, a full circle, 3/4 circle, 1/4 circle and as a semi-circle. There are many options for using these panels.

Appearance:	Mo
Material:	Gypsum + finishlaye
Thickness:	40 mr
Usage:	Only indoo
Wet area:	Only indirectl



## Bowow 2/4

The bowow boundless panels are available in four different designs, a full circle, 3/4 circle, 1/4 circle and as a <u>semi-circle</u>. There are many options for using these panels.

Material: Gypsum + finishlay
Thickness: 40 m
Usage: Only indo
Wet area: Only indirect

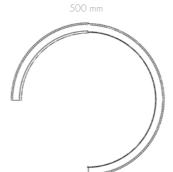




## Bowow 3/4

The bowow boundless panels are available in four different designs, a full circle, 3/4 circle, 1/4 circle and as a semi-circle. There are many options for using these panels.

Mat
Gypsum + finishlayer
40 mm
Only indoor
Only indirectly















Bowow 1

The bowow boundless panels are available in four different designs, a **full circle**, 3/4 circle, 1/4 circle and as a semi-circle. There are many options for using these panels.

Appearance: Material: Gypsum + finishlayer Thickness: 40 mm Usage: Only indoor Wet area: Only indirectly

## **BOUNDLESS LIGHTS**



### Boundless light system (01)

The boundless light system panels are panels plastered inside a wall, creating an wall in which a lamp can perfectly be installed. This version has a beautiful alabaster lamp

Appearance: Mat

Material: Gypsum + finishlayer

Thickness: t.b.s.

Usage: Only indoor

Wet area: Only indirectly



## Boundless light system (02)

The boundless light system panels are panels plastered inside a wall, creating an wall in which a lamp can perfectly be installed. This version has a beautiful backlight brass lamp

Appearance: Mat

Material: Gypsum + finishlayer

Thickness: t.b.s.

Usage: Only indoor

Wet area: Only indirectly



## Boundless light system (03)

The boundless light system panels are panels plastered inside a wall, creating an wall in which a lamp can perfectly be installed. This version has a beautiful up - down brass lamp

Appearance: Mat

Material: Gypsum + finishlayer

Thickness: t.b.s.

Usage: Only indoor

Wet area: Only indirectly





# WALL/CEILING CONNECTION



Name:Smooth endless 1Material:GypsumThickness:differentUsage:Only indoorWet area:Only indirectly



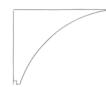
Name:Smooth endless 2Material:GypsumThickness:DifferentUsage:Only indoorWet area:Only indirectly



Name:Smooth endless 3Material:GypsumThickness:DifferentUsage:Only indoorWet area:Only indirectly



Name:Smooth endless 4Material:GypsumThickness:DifferentUsage:Only indoorWet area:Only indirectly



Name: Smooth endless 5

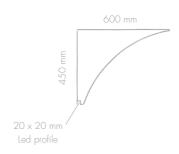
Material: Gypsum
Thickness: DifferentOnly indoor
Usage: Only indirectly
Wet area:













# WALL/DOOR PROFILES

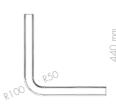
Name:Smooth endless 6Material:GypsumThickness:50 mmUsage:Only indoorWet area:Only indirectly













## FINISH COLORS

Bosco

Latte

## STONE, SOFT STONE & BO SMELL OF METAL African Gold Pepe Nero Cacao Light Charcoal Gold Rush Melograno Fumo Fiore Caffe Blue Steel Champagne Marrone Torta Sale Grigio Brown Sugar Pelle Senape Olive Fenix Farina Cenere Mystic Green Roccia Sabbia Lancio Youniverse Tender Taupe Fungo Grano Calcare Bree Old Gold Purebeck Stone Polvere Burro Francese Strada Oceano Lotta Arth

Candella

Bronze

Frosted

