


# Interactive Math Practice & Review



# Every Question Comes with a Ready, Set, Show, & Answer Slide

# Ready

What is the value of the 3 in 307?

# Set

What is the value of the 3 in 307?

# Show

What is the value of the 3 in 307?

# Answer

300

# Introduction Slides with editable text boxes

When you see the word

# READY

get ready to listen and read the problem. You can get your white board and marker ready. This is your signal to erase your board if needed. When you see the word

# SET

you can start working out the problem and showing your answer on your white board.

When your answer is ready, put the white board under your chin with your writing facing you.



When you see the word SHOW

hold up your white board and show off your answer. Make sure your teacher can see it.

# Practice question with step-by-step instructions



# Ready

Erase your board if needed and read the question.

In the number 24, which digit is in the ones place?

2 0 1

B B



Now work out the problem on your white board. When you have your answer ready, put the white board under your chin with your work facing you.

In the number 24, which digit is in the ones place?



Show off your answer! Hold up the white board so your teacher can see your work. Don't worry if it's wrong. Mistakes are proof that you are trying!

In the number 24, which digit is in the ones place?

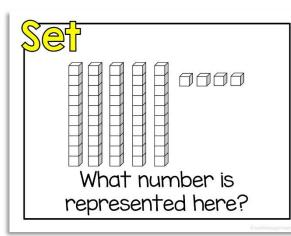


4

# 10 Two-Digit Questions

# Ready

In the number 16, which digit is in the ones place?



## Show

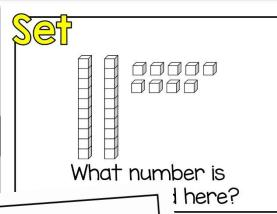
Write this number in standard form:

I ten

5 ones

# Ready

What is the value of the 3 in 32?




# Show

Write this number in standard form: 4 tens

# Ready

In the number which digit is in tens place?

Write this number in standard for Show 3 tens 8 ones



# Ready

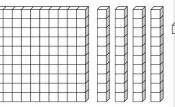
In the number 18, which digit is in the ones place?

# 25 Three-Digit Questions

# Ready

Write this numk in standard for I hundred 2 tens 5 ones

# Set



What number is represented here

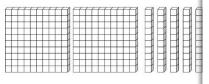
# Show

What is the val of the 3 in 307

# Ready

Write this number in standard form: 10 tens

## Set



What number is represented here

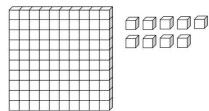
# Show

Write this numk in standard for 4 hundreds 5 ones

# Ready

In the number s which digit is in t tens place?

#### Set



What number is represented here?


# Show

Write this numk in standard for 2 hundreds

# Ready

What is the val of the 5 in 85°

#### Set



What number is represented here

# Show

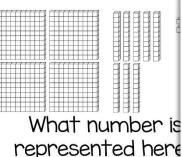
Write this number in standard form:
3 tens
9 hundreds

# 25 Three-Digit Questions

# Ready

Which digit is in tens place in 40






# Show

Write this numk in standard for 2 tens 7 hundreds

# Ready



What number is represented here?

# iet

Write this r in standard 2 hundreds, 7 tens

# Show

Which digit is ones place i

# Ready

What is the of the 4 ir

# Set

Which digit i hundreds p 408?

#### Show

What number is represented here?

# Ready

Write this numk in standard for 4 ones I ten 3 hundreds

# Set

Write this numk in standard for 6 hundreds

## Show


Write this numk in standard for I one 9 hundreds

# Reddy

What is the value of the 9 in 900?

# 20 Four-Digit Questions


# Ready



What number is represented here?

# Sef

Which digit is in the thousands place in 1,009?

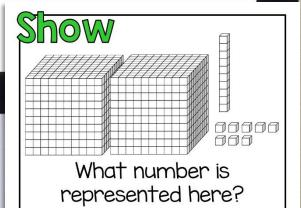


# Ready

Which digit is in the hundreds place in 2,386?

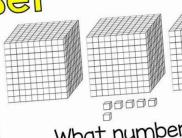


Write this number in standard form: I thousand, 3 tens, 4 hundreds, 8 ones



# Ready

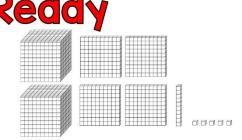
Write this num in standard fo 9 tens 2 ones 6 thousands



What number i represented her Show

What is the val of the 9 in 8,90





What number is represented here?

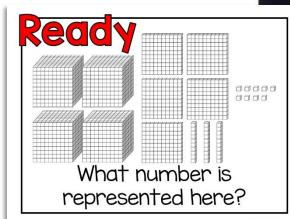
# 20 Four-Digit Questions

# Set

Write this number in standard form: 2 thousands 9 hundreds 5 ones

#### Show

What is the value of the 2 in 3,204?



#### Set

Write this number in standard form: 8 thousands
I hundred

# Show

What is the value of the 3 in 3,279?

# Ready

Write this number in standard form:
4 thousands
I one

# Show

Which digit is in thousands place 5,100?

# Ready

What is the val of the 9 in 8,09

## Set

What number is been represented here?

# Set

Write this number in standard form:
I ten
5 thousands

# 10 Challenge Questions

Ready For challenge

# Ready

Write this numb in standard for 9 hundreds 10 tens 3 ones



Write this number in standard form: 15 ones 2 hundreds 6 tens



What number is represented here?

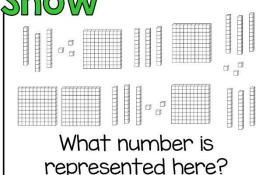
# Ready

Write this number in standard form: 10 ones 6 hundreds 10 tens



Write this number in standard form: 20 hundreds 18 tens






Ready

Write this num in standard fo 9 hundreds 12 tens

Write this number in standard for Show 15 hundreds 15 tens 15 ones



What number is represented here!

# Ready

Write this number in standard form: 9 thousands 15 hundreds 12 tens, 19 ones

# Editable Glides + Instructions for Easy Customization

# Editable slides Below

#### Editable Slide Instructions

If you would like to make additional slides for this show, the text boxes on the slides below are

To edit the slides, just click on the text box and edit away! The fonts used on these slides are embedded into this PowerPoint so they should show up on your computer just like they do on mine. However, if something isn't looking quite right, you can also download these Fonts for free at TpT and download them to your computer.

The Fonts used are: KG Mss Kindergarter (questions) KG Blank Space Solid (answers) To download **night click** on the link above and choose "**open hyperlink**"

Once you have created your own slides you can copy, paste, and move them wherever you would like in the show.

To do this, go to the left-hand side of the screen where you see all the slides

Click the First slide you want to copy (probably the Ready slide).

Now hold down the Shift key and click the last slide you want to copy (probably the Answer slide).

Now hit Ctrl+c to copy. Go wherever you want to put the selected sildes in the show and click between the sildes where you

You can use the process above to add to and customize the show so you can use this resource of over, and over again!

# Ready

Click and type your question here.

Then click here and copy and paste the same question.

# Show

Then click here an copy and paste it once more.

Answer 0000