
Aligned with Ontario Grade 6 Social Studies Curriculum

Canada's Interactions with the Global Community: NGO'S & More QR Code Posters




About This Resource:

Many Canadian curriculums introduce students to the idea that there are many different types of communities: family, school, town, religious, etc. When the time comes for teachers to introduce their students to the concept of the "global community", and Canada's role within that community, attention must be paid to the various ways in which countries cooperate with each other as they share the planet.

d

Each slide in this resource highlights a different international governmental or non-governmental organization, accord, or program in which Canada participates. A brief description of the structure and/or goals of each group is included, along with a QR code that students may use to easily access one website that gives further information about the group.

For your own information, here is a teacher-friendly description of each of the four types of international structures, with some examples of each:



Using This Resource in the Classroom

Each page of this resource contains a brief explanation of an international organization, accord, or program in which Canada participates.. Also included is a QR Code that leads students to one website containing further information on that structure. Whenever possible, I have chosen the most child-friendly, reliable site that would be accessible to students.

To access these websites, students will require a device that is connected to the internet (ie. A smartphone or tablet), with any QR Code app. You may want to use this link to find out more about which apps would work best for the devices in your room:

http://www.visualead.com/qr-code-tutorials/what-is-the-best-qr-code-reader

Once a student has a device with a QR Code reader installed on a device, he/she simply opens the app,

- Holds the device so that it's clearly visible over the QR Code
- While most devices will then automatically scan the code and open the webpage, others may need you to press a button to connect to the internet.



These posters are intended to provide simple introductions to the various institutions in which Canada is involved globally, while also allowing students to easily access further information when they are researching particular topics. For example, students who are exploring the global response to the Ebola crisis may benefit from learning about the World Health Organization (WHO). You may want to:


Display the posters on a bulletin board

• Distribute posters to particular students on an "as needed" basis

 Assemble the posters in a binder or duotang for students to borrow when needed for their inquiry topics.

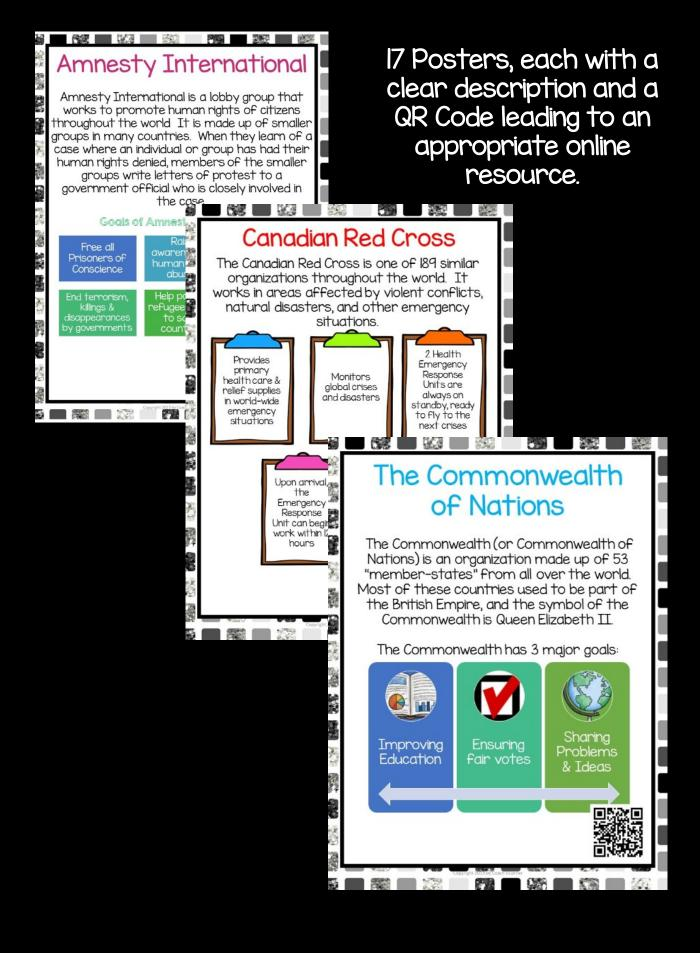


While this resource highlights 17 of the groups mentioned in the 2013 Ontario Social Studies Curriculum for Grade 6, be aware that there are many others that your students may want to explore independently!




Poster List

- Amnesty International
- The Blue Flag Program
- Canadian Red Cross
- The Commonwealth
- Doctors Without Borders
- Free the Children
- Greenpeace
- La Francophonie
- NAFTA (North American Free Trade Agreement)
- NATO (North Atlantic Treaty Organization)
- Ryan's Well
- United Nations
- United Nations Declaration on the Rights of Indigenous Peoples
- UNICEF (United Nations Children's Fund)
- War Child
- WHO (World Health Organization)
- World Wide Fund for Nature





Thank you for previewing this resource. You might want to check out some of these other resources from my TPT store using the clickable links below!



















Thanks to the following clip and font artists for their contribution in making this resource a bit more creative than we could manage on our own. Consider exploring their fantastic resources:













